UNITED NATIONS CONVENTION TO COMBAT DESERTIFICATION (UNCCD)

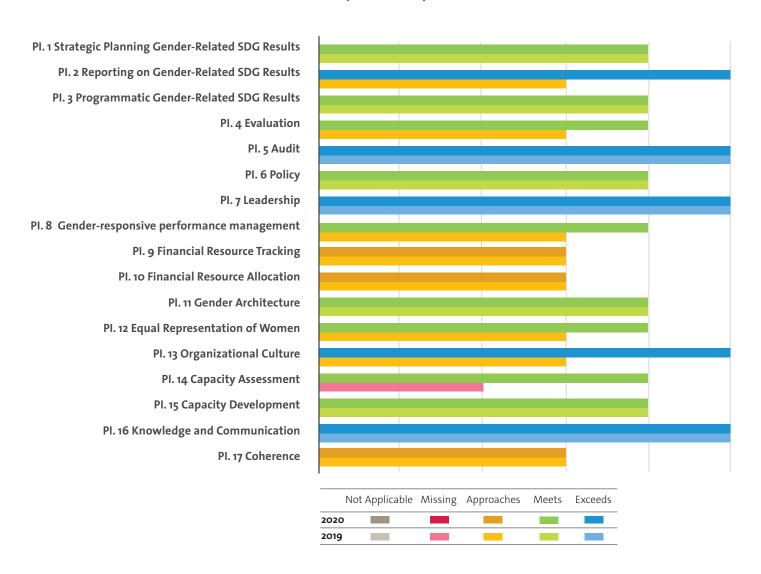
UN-SWAP 2.0 PERFORMANCE 2020

The following three pages capture UNCCD's performance on UN-SWAP 2.0 indicators for 2020.

In 2019, UNCCD met or exceeded the requirements for 14 performance indicators out of 17 applicable, a significant improvement from 2019 results.



UN-SWAP 2.0 PERFORMANCE BY INDICATOR (2019-2020)



PERFORMANCE HIGHLIGHTS IN 2020

Most significant gains

- In 2020, UNCCD exceeded the requirements for five indicators and met the requirements for another nine indicators.
- UNCCD newly exceeded requirements in two areas (Reporting on gender-related SDG results and Organisational culture) and newly met requirements in four areas, including the Equal representation of women.

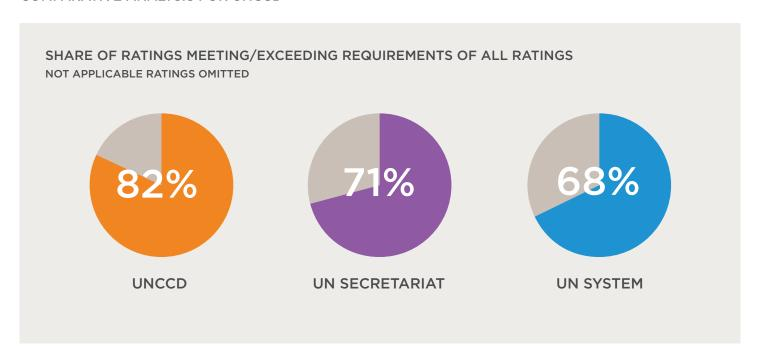
Areas for improvement

 UN Women encourages UNCCD to focus its efforts on the three indicators rated as approaching requirements.

^{*} Performance Indicators 5 on Audit and 8 on Gender-responsive performance management are jointly reported for all UN Secretariat entities by OIOS and DMSPC, respectively.



COMPARATIVE ANALYSIS FOR UNCCD



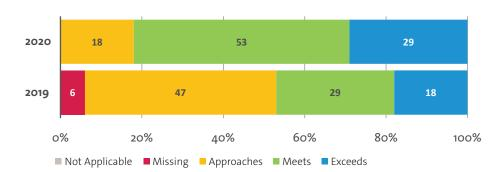
COMPARISON WITH THE FUNDS AND PROGRAMMES AND THE OVERALL UN SYSTEM



In 2020, UNCCD met or exceeded requirements for significantly more indicators than both the average of the UN Secretariat and the UN system at large.

In addition, UNCCD did not rate any indicators as not applicable or missing requirements.

UNCCD, COMPARATIVE ANALYSIS OF RATINGS BY YEAR



In 2020, UNCCD met or exceeded requirements for 82 per cent of indicators, registering an impressive 35-percentage point increase - corresponding to meeting or exceeding requirements for six more performance indicators as compared with 2019 performance.