UNITED NATIONS ECONOMIC COMMISSION FOR EUROPE (UNECE)

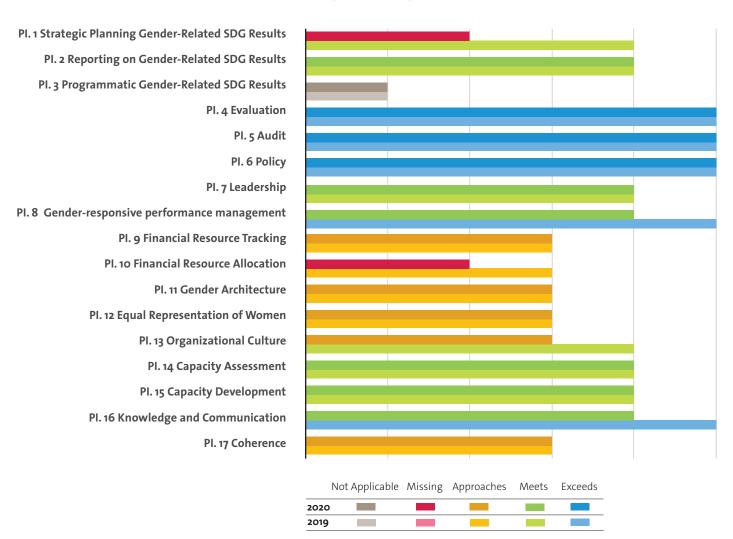
UN-SWAP 2.0 PERFORMANCE 2020

The following three pages capture UNECE's performance on UN-SWAP 2.0 indicators for 2020.

In 2020, UNECE met or exceeded the requirements for 9 performance indicators out of 16 applicable.



UN-SWAP 2.0 PERFORMANCE BY INDICATOR (2019-2020)



PERFORMANCE HIGHLIGHTS IN 2020

Most significant gains

- In 2020, UNECE exceeded the requirements for three performance indicators and met them for another six.
- Significantly, exceeding requirements for the Policy indicator puts the entity on track for progress in the coming years, as having gender policies in place has repeatedly been noted as a key driver for progress.

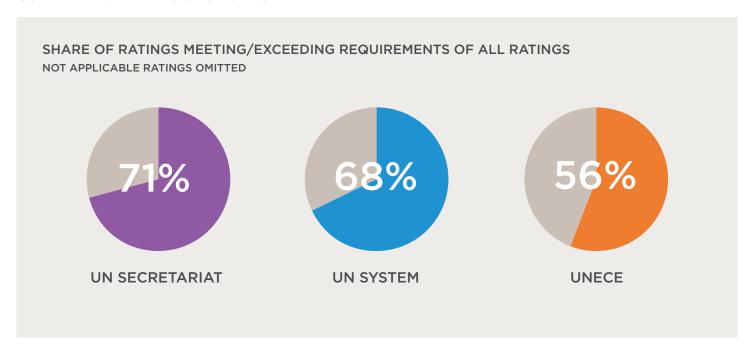
Areas for improvement

- UN Women encourages UNECE to focus on the two indicators rated as missing requirements and the five indicators rated as approaching requirements.
- UN Women emphasizes the importance of focusing on Strategic planning gender-related SDG results and Financial resource allocation as they are essential criteria for progress and are areas where UNECE's performance has seen a decline in 2020.

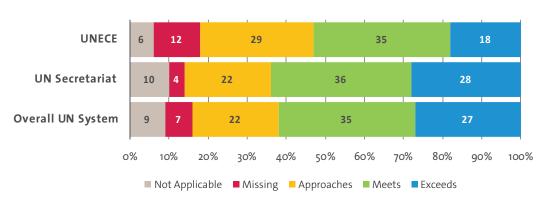
^{*} Performance Indicators 5 on Audit and 8 on Gender-responsive performance management are jointly reported for all UN Secretariat entities by OIOS and DMSPC, respectively.



COMPARATIVE ANALYSIS FOR UNECE



COMPARISON WITH THE SECRETARIAT AS A WHOLE AND THE OVERALL UN SYSTEM



In 2020, UNECE met and exceeded slightly less indicators than the average for the UN Secretariat and the UN System as a whole.

UNECE, COMPARATIVE ANALYSIS OF RATINGS BY YEAR



- In 2020, UNECE maintained the overall number of indicators rated as meeting and approaching requirements.
- UNECE exceeded requirements on two fewer indicators than in 2019 and is now missing requirements for another two indicators.
- Refocusing efforts on these indicators will greatly enhance UNECE's performance.