

13%
VERY FAR
FROM TARGET

15%
FAR FROM TARGET

34%
MODERATE DISTANCE
TO TARGET

24% CLOSE TO TARGET

TARGET MET
OR ALMOST MET

**DATA REVEAL** 

## THE DISTANCE TO EQUALIS LONG.

AND THE TIME IS SHORT.

Moderate distance to target

Close to target

Far from target

Moderate distance to target

Insufficient data

community will fail to achieve SDG 5.



**UNLESS PROGRESS IS** ACCELERATED BY ALL, THE ENTIRE GLOBAL COMMUNITY WILL FAIL TO ACHIEVE SDG 5. 0000000000 801000 8000 8000 000000000 0000 00000 011110000000 00100000 00111100000 

## SDG 5 IN REVIEW 2022


## REGIONAL & COUNTRY OUTLOOK








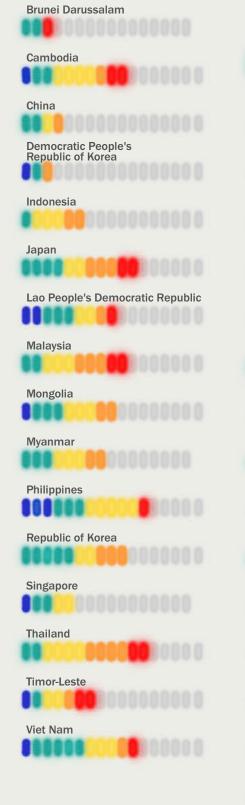










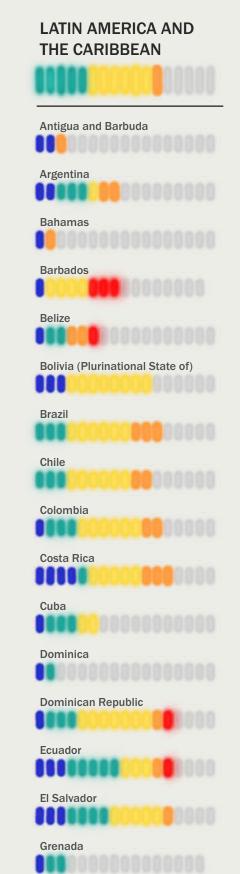


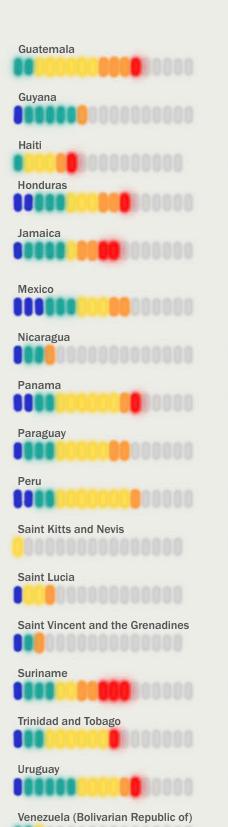
**EASTERN ASIA AND SOUTH-EASTERN ASIA** 



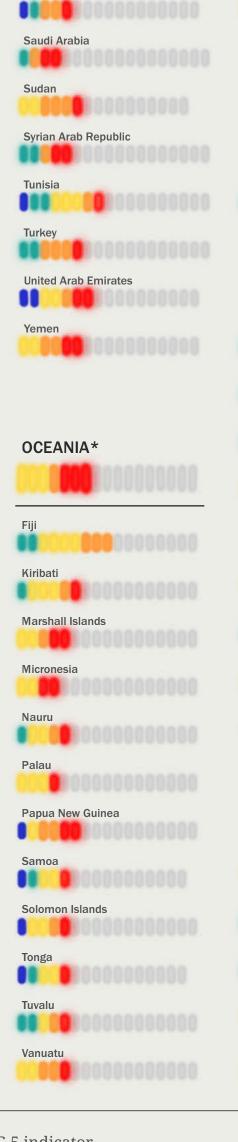
**EUROPE AND** 

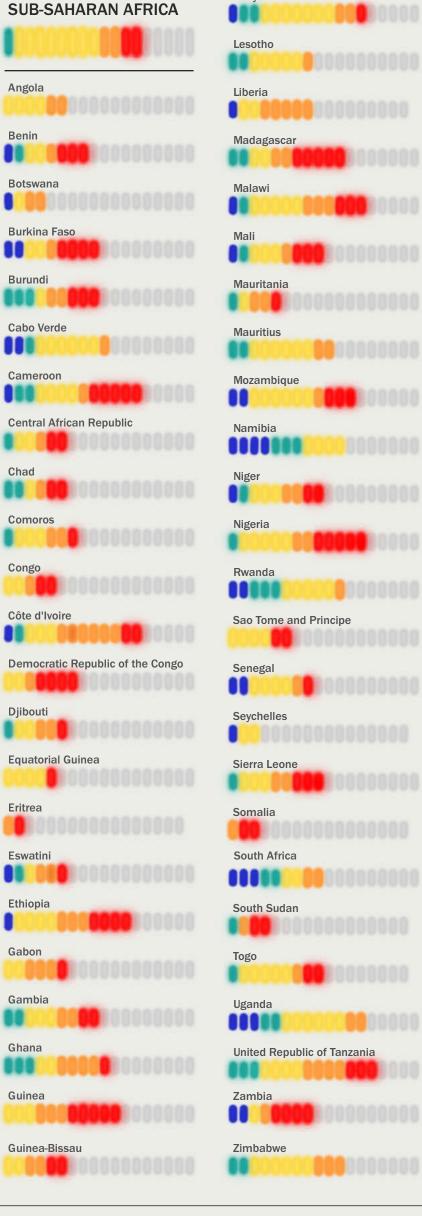












**HOW TO READ IT?** 

Global progress on SDG 5 is measured using 9 targets, made up of 18 indicators and sub-indicators, and is visualized according to an assessment of the current level of progress toward achieving the target.

Some SDG regions/countries have fewer indicators as not all indicators are applicable everywhere.

\*Excluding Australia & New Zealand

Target met or almost met Close to target Moderate distance to target Far from target Very far from target Insufficient data

One oval = One SDG 5 indicator One group = One country or region

Assessment of progress is indicated by the colour of the oval outline. The blurred effect is intended to communicate the interconnectedness of progress. Unless more is done by all, the entire global community will fail to achieve SDG 5.

