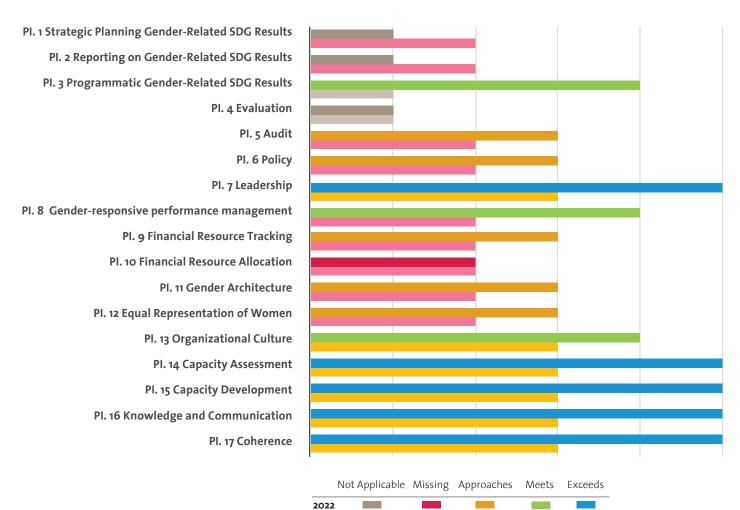
COMPREHENSIVE NUCLEAR-TEST-BAN TREATY ORGANIZATION (CTBTO)

UN-SWAP 2.0 PERFORMANCE 2022

The following three pages capture CTBTO's performance on UN-SWAP 2.0 indicators for 2022.

In 2022, CTBTO met or exceeded the requirements for 8 out of 14 applicable performance indicators.

UN-SWAP 2.0 PERFORMANCE BY INDICATOR (2021-2022)



2021

PERFORMANCE HIGHLIGHTS IN 2022

Most significant gains

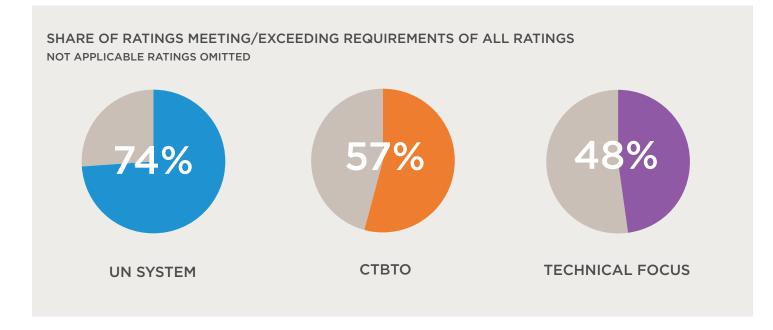
- In 2022, CTBTO exceeded the requirements for five indicators and met them for another three indicators.
- CTBTO demonstrated progress for nearly every applicable indicator, significantly improving overall UN-SWAP performance.

Areas for improvement

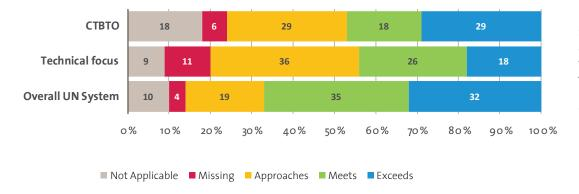
 UN Women encourages CTBTO to focus on Financial resource allocation, the remaining indicator missing requirements and to continue improving indicators rated approaching requirement.

CTBTO UN-SWAP 2.0 PERFORMANCE 2022

PERFORMANCE ANALYSIS FOR ENTITIES WITH A TECHNICAL FOCUS (2022)

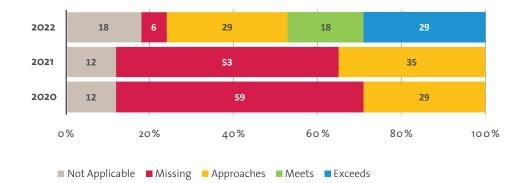


COMPARISON WITH ENTITIES WITH A TECHNICAL FOCUS AND THE OVERALL UN SYSTEM



In 2022, CTBTO performed slightly stronger than the average results for entities with a Technical Focus and trailed the average performance of the UN System as a whole.

CTBTO, COMPARATIVE ANALYSIS OF RATINGS BY YEAR



In 2022, CTBTO significantly improved compliance and registered its strongest performance since 2020, the first year reporting on the UN-SWAP.