UNITED NATIONS DEPARTMENT OF POLITICAL AND PEACEBUILDING AFFAIRS (DPPA)

UN-SWAP 2.0 PERFORMANCE 2022

The following three pages capture DPPA's performance on UN-SWAP 2.0 indicators for 2022.

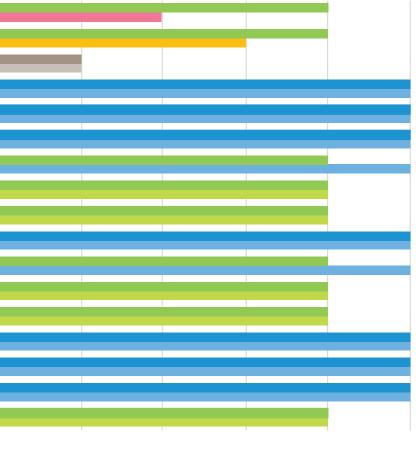
In 2022, DPPA met or exceeded the requirements for all 16 applicable performance indicators.

DPPA's progress towards meeting UN-SWAP 2.0 requirements is significantly above average.

DPPA UN-SWAP 2.0 PERFORMANCE 2022

UN-SWAP 2.0 PERFORMANCE BY INDICATOR (2021-2022)

Pl. 1 Strategic Planning Gender-Related SDG Results				
PI. 2 Reporting on Gender-Related SDG Results				
PI. 3 Programmatic Gender-Related SDG Results				
Pl. 4 Evaluation				
PI. 5 Audit*				
PI. 6 Policy				
PI. 7 Leadership				
PI. 8 Gender-responsive performance management*				
Pl. 9 Financial Resource Tracking				
PI. 10 Financial Resource Allocation				
Pl. 11 Gender Architecture				
PI. 12 Equal Representation of Women				
Pl. 13 Organizational Culture				
PI. 14 Capacity Assessment				
Pl. 15 Capacity Development				
PI. 16 Knowledge and Communication				
PI. 17 Coherence				



	Not Applicable	Missing	Approaches	Meets	Exceeds
2022	2				
2021					

PERFORMANCE HIGHLIGHTS IN 2022

Most significant gains

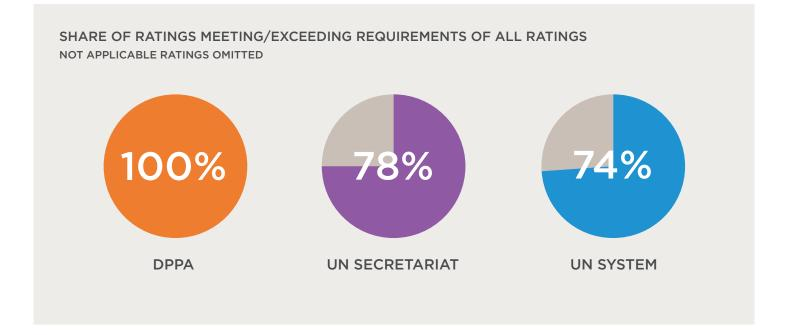
• In 2022, DPPA exceeded the requirements for seven indicators and met them for another nine indicators.

Areas for improvement

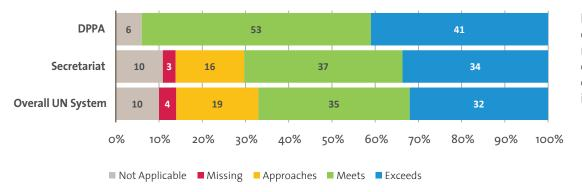
• DPPA is encouraged to continue to build upon their strong momentum, and recapture lost gains in the areas of Leadership and Gender architecture.



COMPARATIVE ANALYSIS FOR DPPA

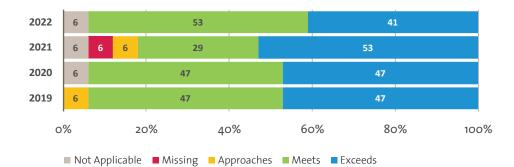


COMPARISON WITH THE SECRETARIAT AS A WHOLE AND THE OVERALL UN SYSTEM



DPPA is a top performing entity. In 2022, DPPA reached full UN-SWAP 2.0 compliance by having met or exceeded all applicable indicators.

DPPA, ANALYSIS OF RATINGS BY YEAR



In 2022, DPPA once again achieved full compliance after a slight decline in preformance in 2021.