# FOOD AND AGRICULTURE ORGANIZATION (FAO)

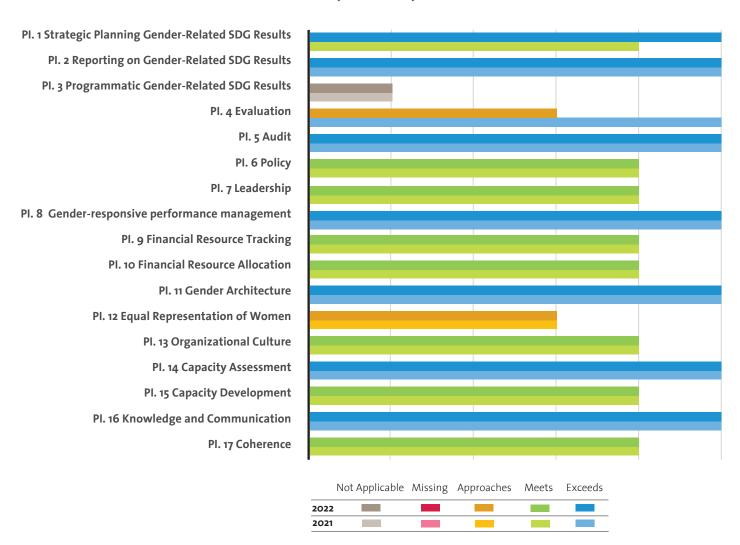
## UN-SWAP 2.0 PERFORMANCE 2022

The following three pages capture FAO's performance on UN-SWAP 2.0 indicators for 2022.

In 2022, FAO met or exceeded the requirements for 14 out of 16 applicable performance indicators.



#### UN-SWAP 2.0 PERFORMANCE BY INDICATOR (2021-2022)



#### PERFORMANCE HIGHLIGHTS IN 2022

#### Most significant gains

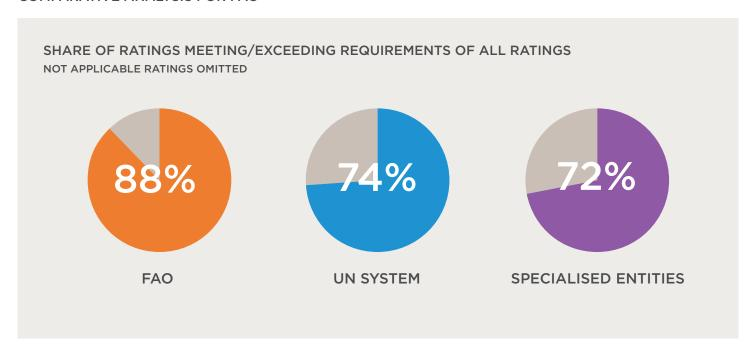
- In 2022, FAO exceeded requirements for seven indicators and met them for another seven indicators.
- FAO has improved performance this year by newly exceeding requirements on Strategic planning gender related SDG results.

#### Areas for improvement

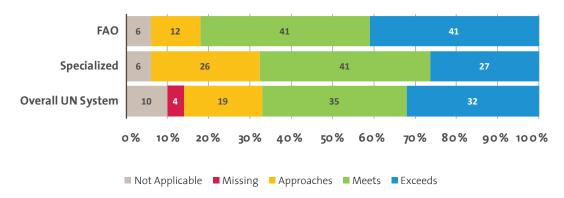
• UN Women encourages FAO to focus on the two indicators rated as approaching requirements: Evaluation and Equal representation of women.



#### COMPARATIVE ANALYSIS FOR FAO

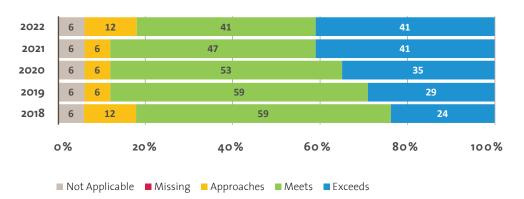


#### COMPARISON WITH SPECIALIZED ENTITIES AND THE OVERALL UN SYSTEM



In 2022, FAO met and exceeded more indicators than the average results of Specialised entities and of the UN System as a whole.

### FAO, COMPARATIVE ANALYSIS OF RATINGS BY YEAR



FAO has maintained a strong UN-SWAP performance, since 2018, the start of UN-SWAP 2.0 implementation.