UNITED NATIONS CAPITAL DEVELOPMENT FUND (UNCDF)

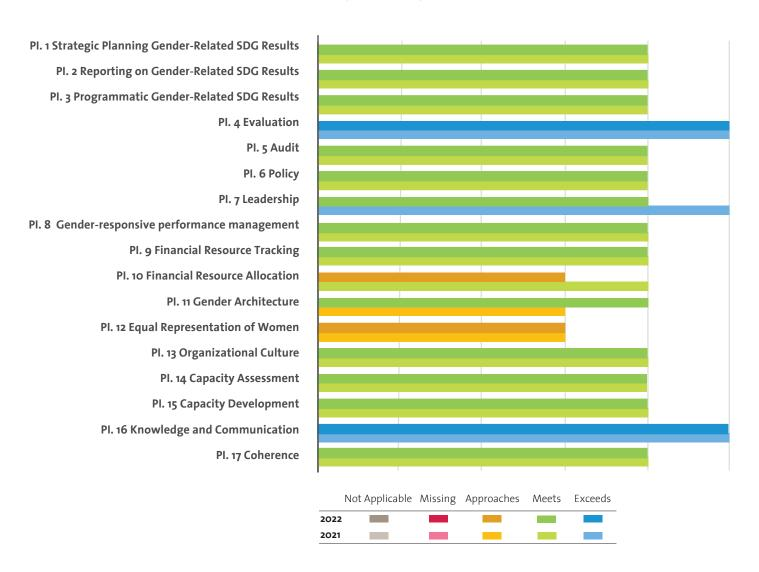
UN-SWAP 2.0 PERFORMANCE 2022

The following three pages capture UNCDF's performance on UN-SWAP 2.0 indicators for 2022.

In 2022, UNCDF met or exceeded the requirements for 15 out of 17 applicable performance indicators.



UN-SWAP 2.0 PERFORMANCE BY INDICATOR (2021-2022)



PERFORMANCE HIGHLIGHTS IN 2022

Most significant gains

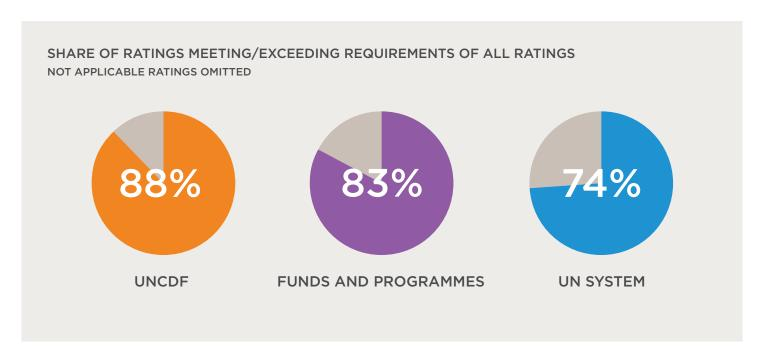
- In 2022, UNCDF exceeded the requirements for two indicators and met the requirements for another 13 indicators.
- UNCDF newly met the requirements for the Gender architecture indicator in 2022.

Areas for improvement

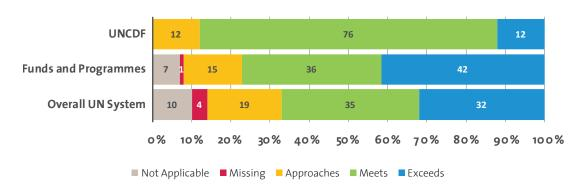
 UN Women encourages UNCDF to focus efforts on the two indicators rated as approaching requirements, Financial resource allocation and the Equal representation of women.



COMPARATIVE ANALYSIS FOR UNCDF

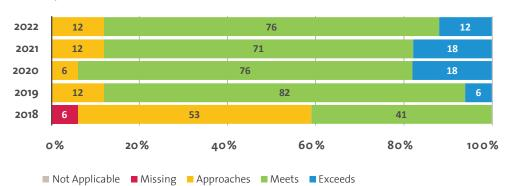


COMPARISON WITH THE FUNDS AND PROGRAMMES AND THE OVERALL UN SYSTEM



In 2022, UNCDF met requirements for more indicators than both the average for the Funds and Programmes and the UN system at large.

UNCDF, COMPARATIVE ANALYSIS OF RATINGS BY YEAR



UNCDF maintained a strong UN-SWAP 2.0 performance in 2022 by recapturing progress in the area of gender architecture.