UNITED NATIONS ECONOMIC COMMISSION FOR AFRICA (ECA)

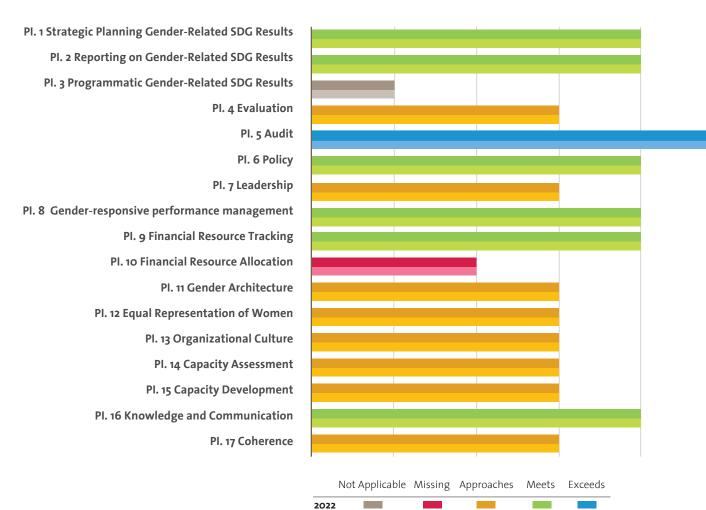
UN-SWAP 2.0 PERFORMANCE 2022

The following three pages capture ECA's performance on UN-SWAP 2.0 indicators for 2022.

In 2022, ECA met or exceeded the requirements for 7 out of 16 applicable performance indicators.

E

UN-SWAP 2.0 PERFORMANCE BY INDICATOR (2021-2022)



2021

PERFORMANCE HIGHLIGHTS IN 2022

Most significant gains

• In 2022, ECA exceeded the requirements for one performance indicator and met them for another six indicators.

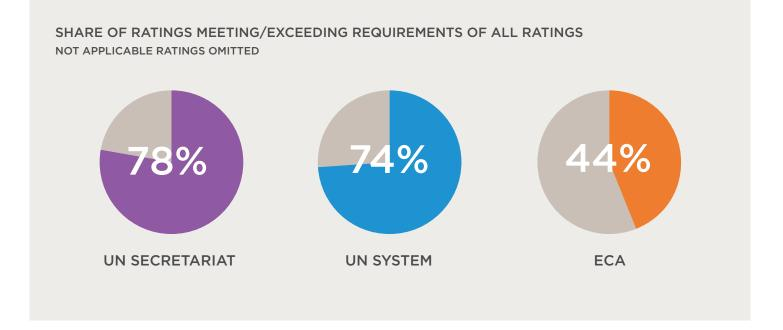
Areas for improvement

 UN Women encourages ECA to focus on the sole indicator missing requirements, Financial resource allocation, and the eight indicators approaching requirements.

* Performance Indicators 5 on Audit and 8 on Gender-responsive performance management are jointly reported for all UN Secretariat entities by OIOS and DMSPC, respectively.



COMPARATIVE ANALYSIS FOR ECA

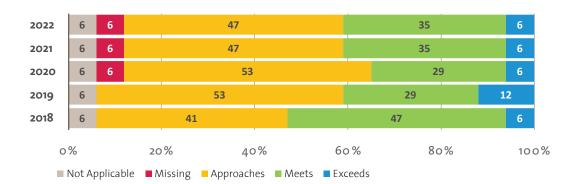


COMPARISON WITH THE SECRETARIAT AS A WHOLE AND THE OVERALL UN SYSTEM



In 2022, ECA performance trailed the average performance for UN Secretariat entities as well as the average performance for the overall UN system.

ECA, COMPARATIVE ANALYSIS OF RATINGS BY YEAR



In 2022, ECA maintained the performance achieved in 2021.

ECA registered its strongest performance in 2018, the first year of UN-SWAP 2.0 reporting.