# UNITED NATIONS ECONOMIC AND SOCIAL COMMISSION FOR ASIA AND THE PACIFIC (ESCAP)

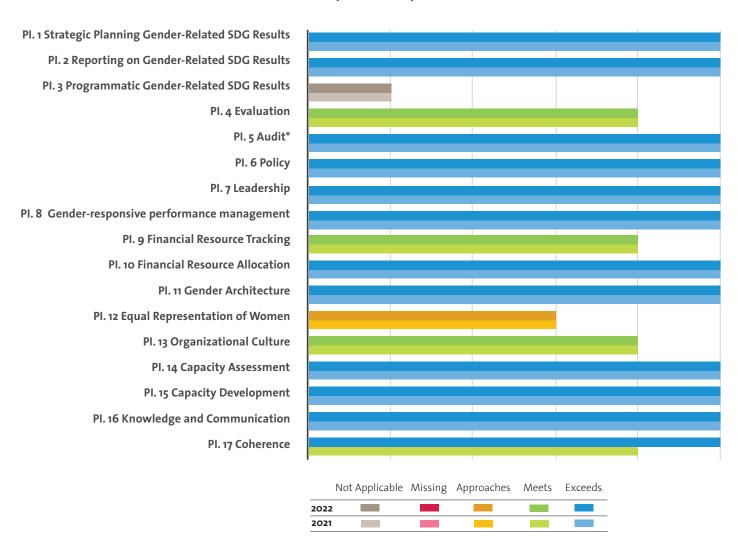
# UN-SWAP 2.0 PERFORMANCE 2022

The following three pages capture ESCAP's performance on UN-SWAP 2.0 indicators for 2022.

In 2022, ESCAP met or exceeded the requirements for 15 performance indicators out of 16 applicable.



#### UN-SWAP 2.0 PERFORMANCE BY INDICATOR (2021-2022)



#### PERFORMANCE HIGHLIGHTS IN 2022

### Most significant gains

- In 2022, ESCAP exceeded requirements for 12 indicators and met them for another three indicators.
- Significantly, ESCAP improved performance by newly exceeding requirements for the performance indicator on Coherence.

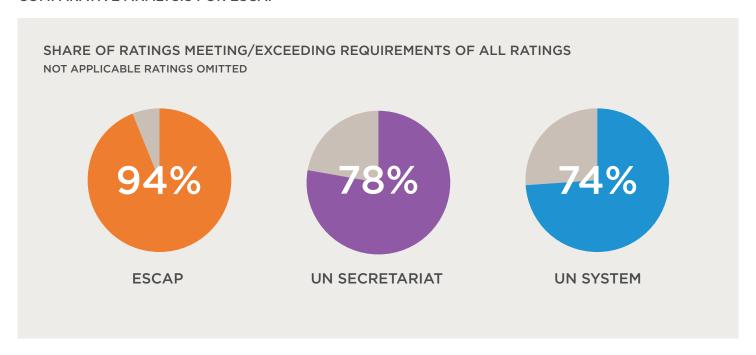
### Areas for improvement

- UN Women encourages ESCAP to focus on the sole indicator rated as approaching requirements: Equal representation of women.
- UN Women also encourages ESCAP to continue improving performance by elevating ratings from meeting to exceeding requirements.

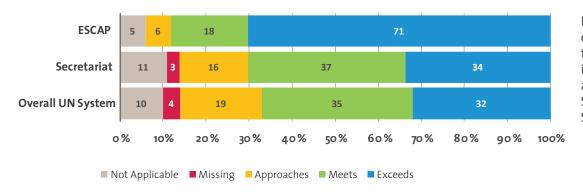
<sup>\*</sup> Performance Indicator 5 on Audit is jointly reported for all UN Secretariat entities by OIOS.



#### COMPARATIVE ANALYSIS FOR ESCAP

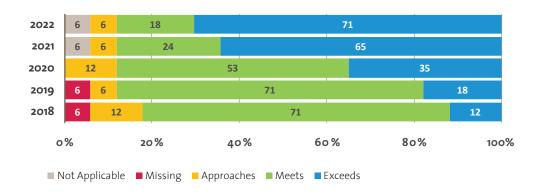


### COMPARISON WITH THE SECRETARIAT AS A WHOLE AND THE OVERALL UN SYSTEM



In 2022, ESCAP met and exceeded the requirements for significantly more indicators than the average results for the UN Secretariat and for the UN System as a whole.

## ESCAP, COMPARATIVE ANALYSIS OF RATINGS BY YEAR



In 2022, ESCAP continued its annual upward trend and registered its strongest UN-SWAP 2.0 performance to date.