

FINANCING UN WOMEN'S GENDER EQUALITY AND WOMEN'S EMPOWERMENT MANDATE

STRUCTURED DIALOGUE ON FINANCING NEW YORK, 10 SEPTEMBER 2024

FINANCING GENDER EQUALITY RESULTS

WE FACE

Challenging financing environment & preference for UNDS earmarking

81.7% MS 2023 funds earmarked

WE CAN

Achieve mandatedriven results with the right ratio of core to non-core, leveraged in synergy

40% min RR/OR ratio

WE NEED

Continued support from Executive Board to align revenue in 2024 to our mandate after positive core increases in 2023

7% increase in RR in 2023

2022-2023 GLOBAL REACH



82

COUNTRIES

have strengthened
NATIONAL
MECHANISMS,
PROCESSES AND/OR
GUIDELINES

for the achievement of gender equality, including genderresponsive national reviews, financing assessments and inclusive peacebuilding processes





2.8
billion women
and girls in
78 COUNTRIES

now have a more supportive

LEGISLATIVE AND POLICY ENVIRONMENT

to advance gender equality and women's empowerment

>13,600

PARTNER ORGANIZATIONS IN 92 COUNTRIES

have increased capacities to SAFEGUARD WOMEN'S RIGHTS, including DELIVERING QUALITY GOODS, SERVICES, AND RESOURCES

for women in humanitarian and development settings





431
GENDER-RESPONSIVE
SERVICES,
PRODUCTS, TOOLS

AND INITIATIVES in 73 COUNTRIES

were developed and/or implemented, including innovative financing tools, multi-stakeholder initiatives and platforms for disseminating gender statistics



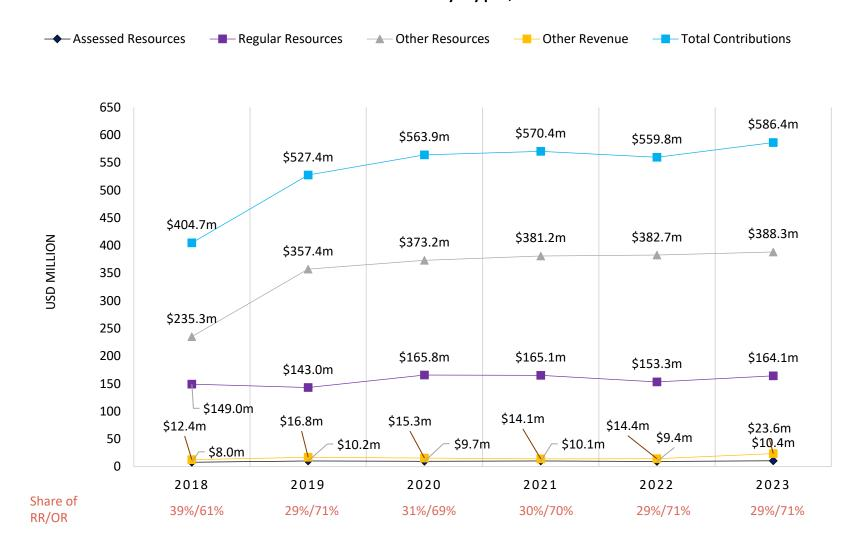


2023 REVENUE

Total revenue, RR and OR up in 2023

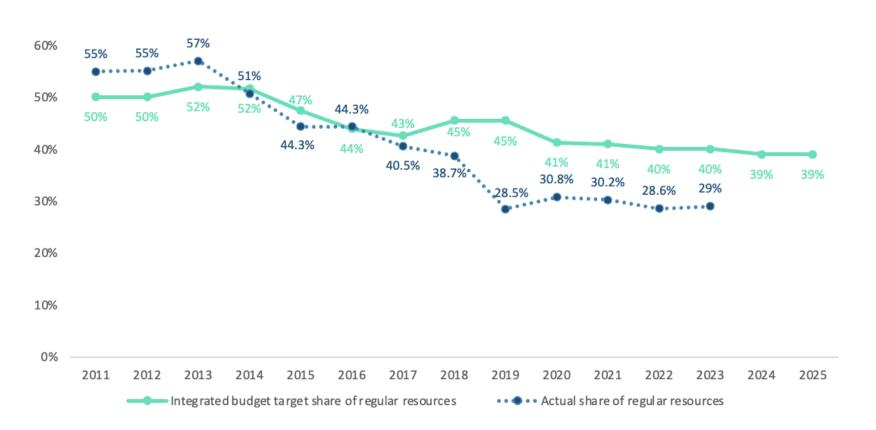
MY RR and OR down in 2023

Revenue by type, 2018-2023

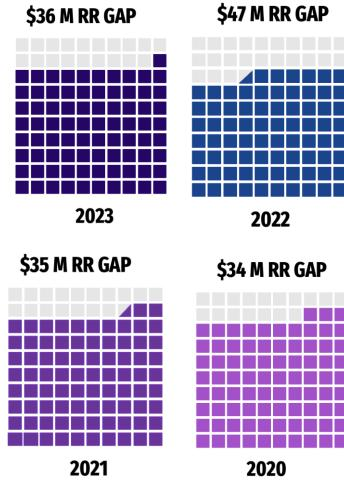


2023 REGULAR RESOURCES FUNDING GAP

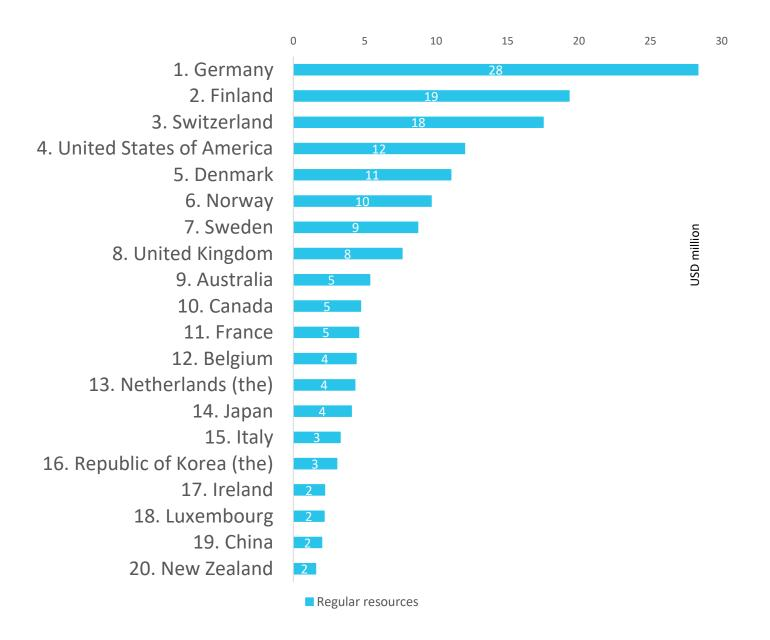
Actual RR vs. IB target RR proportion, 2011-2025



RR funding gap, 2020-2023

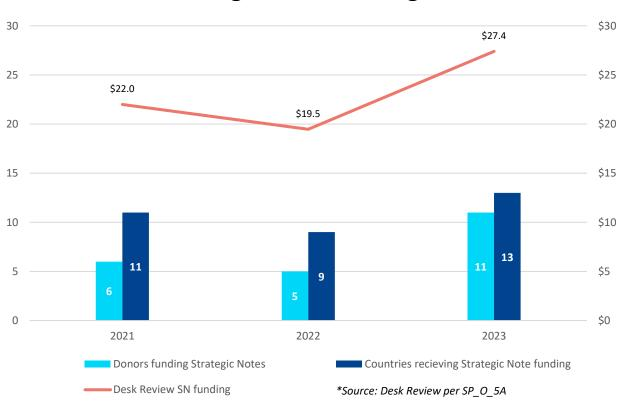


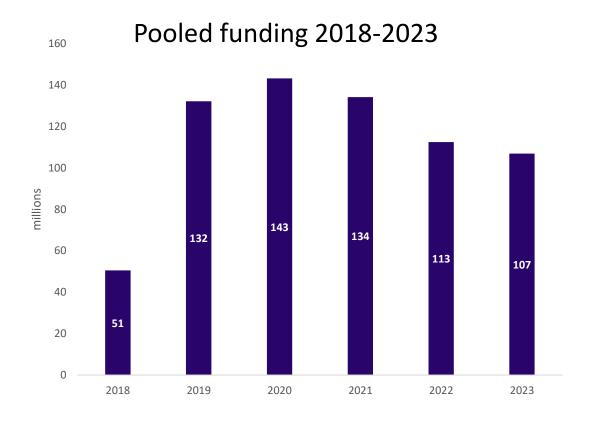
TOP 20 REGULAR RESOURCE PARTNERS 2023



PRIORITY FLEXIBLE OTHER RESOURCES FUNDING







\$12,954,038



Nearly \$13 million in regular resources contributed through **individual giving** since 2017.

