INTERNATIONAL TELECOMMUNICATION UNION (ITU)

UN-SWAP 2.0 PERFORMANCE 2018-2023

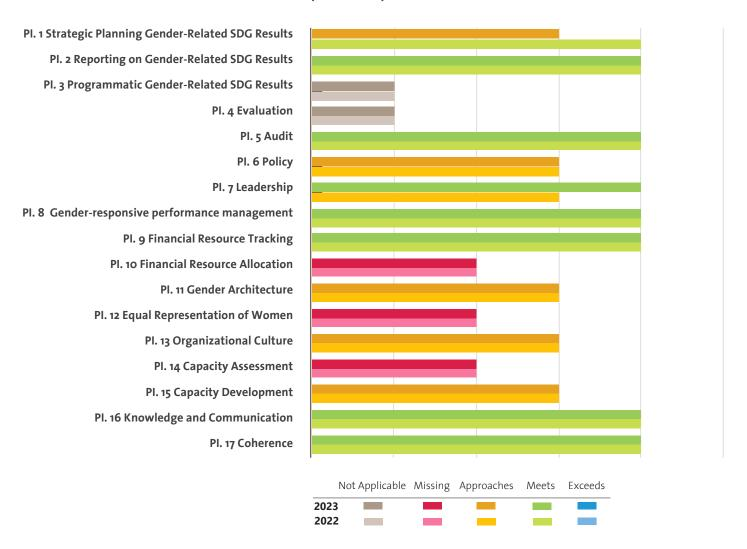
The following three pages capture ITU's performance on UN-SWAP 2.0 indicators for 2018-2023.

In 2023, ITU met the requirements for 7 out of 15 applicable performance indicators.





UN-SWAP 2.0 PERFORMANCE BY INDICATOR (2022-2023)



PERFORMANCE HIGHLIGHTS IN 2023

Most significant gains

- ITU consistently met the requirements on six indicators: Results Reporting, Audit, Financial Resource Tracking, Performance Management, Knowledge and Communication and Coherence.
- The entity made notable progress by newly meeting the requirements on the Leadership indicator.

Areas for improvement

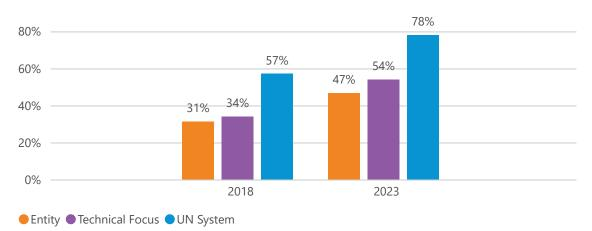
• UN Women encourages ITU to prioritize the three indicators rated missing requirements and the five indicators approaching requirements.





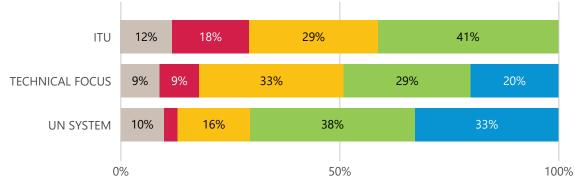
COMPARISON OF OVERALL PERFORMANCE WITHIN THE UN SYSTEM, 2018-2023

PERCENTAGE OF RATINGS MEETING/EXCEEDING REQUIREMENTS (NOT APPLICABLE RATINGS OMITTED)



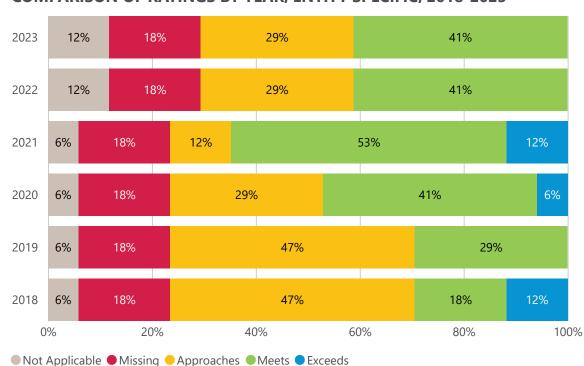
In both 2018 and 2023, ITU trailed the average performance of both the entities with a Technical focus and the overall UN System.

COMPARISON OF RATINGS WITHIN THE UN SYSTEM, 2023



In 2023, ITU met more indicators than similar entities with a Technical focus but did not exceed any indicators. The entity assessed more indicators as "missing" requirements.

COMPARISON OF RATINGS BY YEAR, ENTITY SPECIFIC, 2018-2023



From 2018 to 2023, ITU made progress by "meeting" more indicators.

The entity consistently "missed" requirements for three performance indicators for the past six years.