# UNITED NATIONS CONVENTION TO COMBAT DESERTIFICATION (UNCCD)

UN-SWAP 2.0 PERFORMANCE 2018-2023

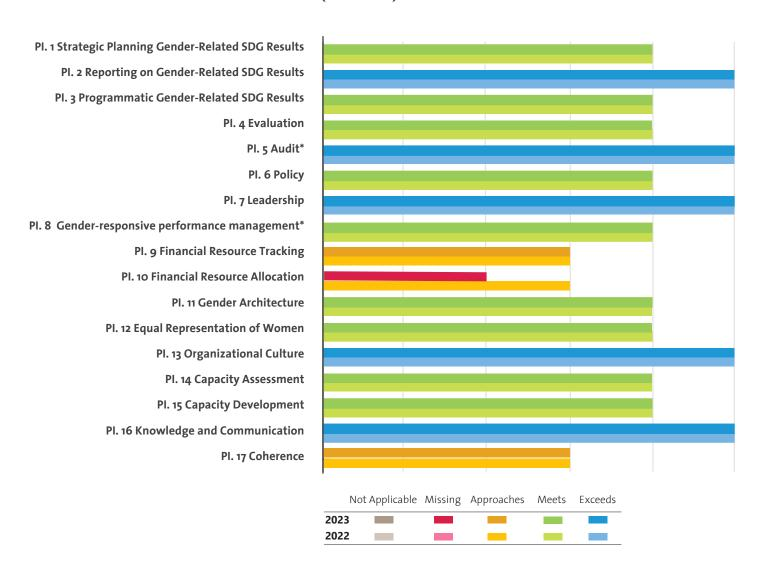
The following three pages capture UNCCD's performance on UN-SWAP 2.0 indicators for 2018-2023.

In 2023, UNCCD met or exceeded the requirements for 14 out of 17 applicable performance indicators.





### **UN-SWAP 2.0 PERFORMANCE BY INDICATOR (2022-2023)**



### **PERFORMANCE HIGHLIGHTS IN 2023**

# **Most significant gains**

 UNCCD exceeded the requirements for five indicators and met the requirements for another nine indicators.

# **Areas for improvement**

 UN Women encourages UNCCD to focus its efforts on the only indicator currently missing requirements: Financial Resource Allocation and the two indicators rated as approaching requirements: Financial Resource Tracking and Coherence.

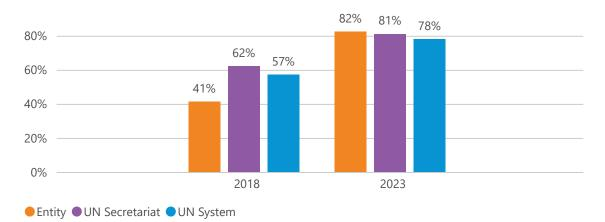
 $<sup>^*</sup> Performance Indicators \ 5 \ on \ Audit \ and \ 8 \ on \ Gender-responsive performance \ management \ are jointly \ reported \ for \ all \ UN \ Secretariat \ entities \ by \ OIOS \ and \ DMSPC, \ respectively.$ 





# **COMPARISON OF OVERALL PERFORMANCE WITHIN THE UN SYSTEM, 2018-2023**

PERCENTAGE OF RATINGS MEETING/EXCEEDING REQUIREMENTS (NOT APPLICABLE RATINGS OMITTED)



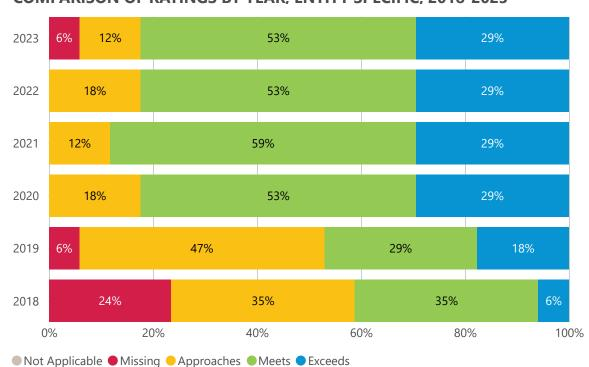
In 2018, UNCCD trailed the average performance of the UN Secretariat and the overall UN System. In 2023, UNCCD achieved the highest compliance rate in the comparison.





In 2023, UNCCD met more indicators than the averages of the UN Secretariat and the UN System. The entity assessed all indicators applicable.

# **COMPARISON OF RATINGS BY YEAR, ENTITY SPECIFIC, 2018-2023**



From 2018 to 2023, UNCCD made significant progress by "exceeding" and "meeting" a greater proportion of indicators.

In 2023, UNCCD slightly trailed its 2022 performance by "missing" the requirements for one indicator.