# UNITED NATIONS OFFICE FOR DISASTER RISK REDUCTION (UNDRR)

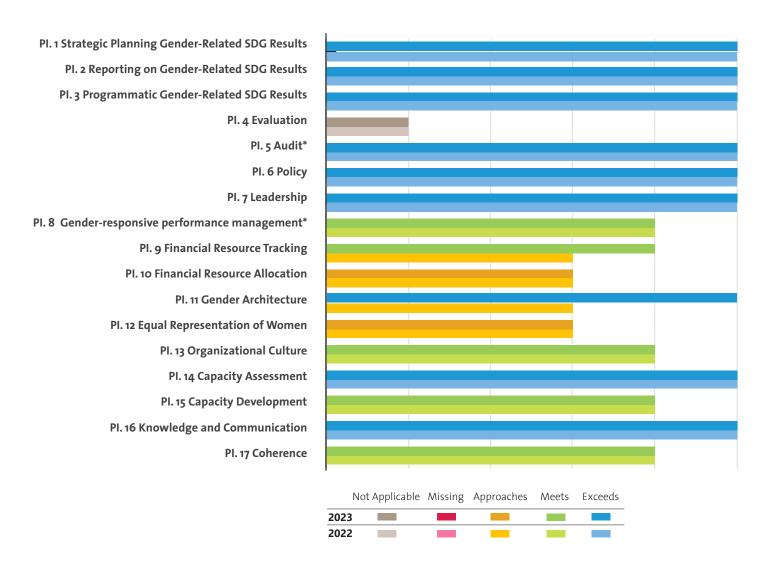
UN-SWAP 2.0 PERFORMANCE 2018-2023

The following three pages capture UNDRR's performance on UN-SWAP 2.0 indicators for 2018-2023.

In 2023, UNDRR met or exceeded the requirements for 14 out of 16 applicable performance indicators.



#### **UN-SWAP 2.0 PERFORMANCE BY INDICATOR (2022-2023)**



#### **PERFORMANCE HIGHLIGHTS IN 2023**

#### **Most significant gains**

- UNDRR exceeded the requirements for nine indicators and met them for five indicators.
- In 2023, UNDRR greatly improved its performance by exceeding the requirements for the Gender Architecture indicator and meeting them for the Financial Resource Tracking indicator.

#### **Areas for improvement**

 UN Women encourages UNDRR to focus efforts on the two remaining indicators approaching requirements, Financial resource allocation and Equal representation of Women.

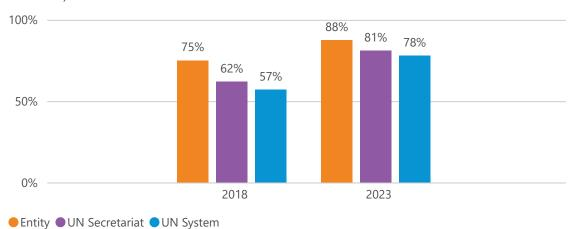
<sup>\*</sup> Performance Indicators 5 on Audit and 8 on Gender-responsive performance management are jointly reported for all UN Secretariat entities by OIOS and DMSPC, respectively.

## **UNDRR**



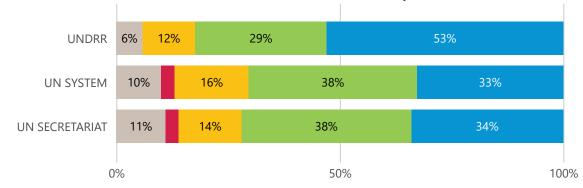
#### **COMPARISON OF OVERALL PERFORMANCE WITHIN THE UN SYSTEM, 2018-2023**

PERCENTAGE OF RATINGS MEETING/EXCEEDING REQUIREMENTS (NOT APPLICABLE RATINGS OMITTED)



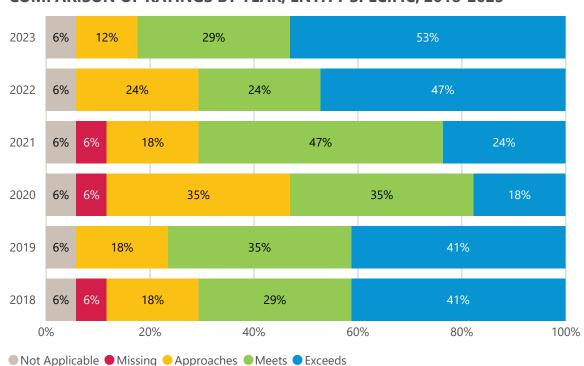
In both 2018 and 2023, UNDRR outperformed the averages of the UN Secretariat and the overall UN System.

#### **COMPARISON OF RATINGS WITHIN THE UN SYSTEM, 2023**



In 2023, UNDRR significantly exceeded the requirements for more indicators than the averages of the UN Secretariat and the UN system as a whole. Commendably, UNDRR did not miss the requirements for any indicators.

### **COMPARISON OF RATINGS BY YEAR, ENTITY SPECIFIC, 2018-2023**



From 2018 to 2023, UNDRR maintained solid progress by exceeding or meeting the requirements for a greater proportion of indicators.

In 2023, the entity achieved its strongest UN-SWAP 2.0 performance to date.