UNITED NATIONS
INTERNATIONAL
COMPUTING CENTRE
(UNICC)

# UN-SWAP 2.0 PERFORMANCE 2022-2023

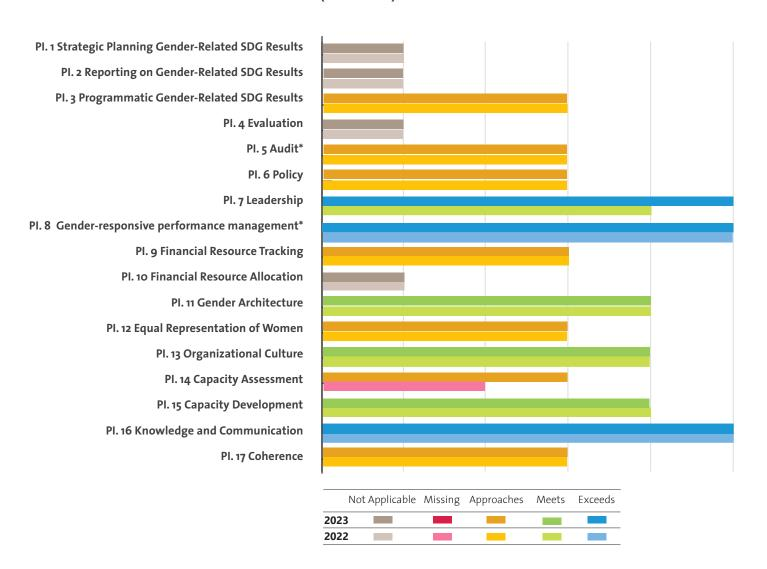
The following three pages capture UNICC's performance on UN-SWAP 2.0 indicators for 2022-2023.

In 2023, UNICC met or exceeded the requirements for 6 out of 13 applicable performance indicators.





#### **UN-SWAP 2.0 PERFORMANCE BY INDICATOR (2022-2023)**



#### **PERFORMANCE HIGHLIGHTS IN 2023**

# **Most significant gains**

- UNICC exceeded the requirements for three indicators and met them for another three indicators.
- Significantly in 2023, UNICC newly exceeded the requirements for the Leadership indicator.

### **Areas for improvement**

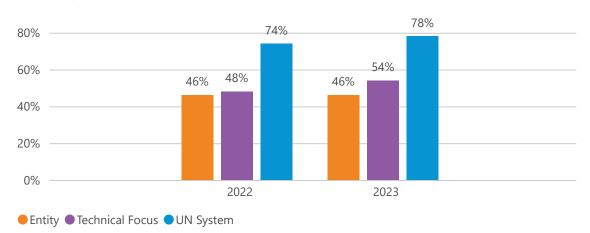
• UN Women recommends prioritizing the remaining seven indicators that are rated as approaching requirements.

<sup>\*</sup> Performance Indicators 5 on Audit and 8 on Gender-responsive performance management are jointly reported for all UN Secretariat entities by OIOS and DMSPC, respectively.



# **COMPARISON OF OVERALL PERFORMANCE WITHIN THE UN SYSTEM, 2022-2023**

PERCENTAGE OF RATINGS MEETING/EXCEEDING REQUIREMENTS (NOT APPLICABLE RATINGS OMITTED)



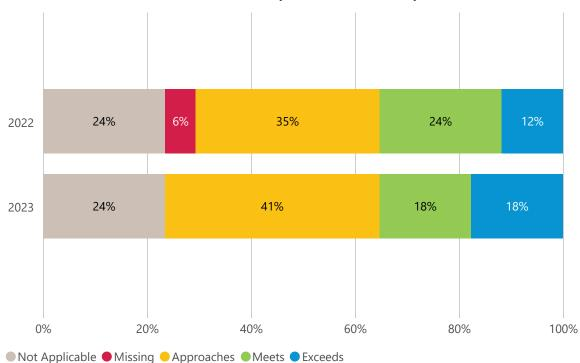
In both 2022 and 2023, the entities with a Technical focus and the overall UN System outperformed UNICC on average.

**COMPARISON OF RATINGS WITHIN THE UN SYSTEM, 2023** 



In 2023, UNICC met and exceeded fewer indicators than the averages of Technical entities and the overall UN System.
Although the entity rated more indicators as not applicable, it did not miss the requirements for any indicators.

**COMPARISON OF RATINGS BY YEAR, ENTITY SPECIFIC, 2022-2023** 



In 2023, UNICC improved upon its 2022 performance with newly exceeding one additional indicator and newly approaching another.