# UNITED NATIONS INSTITUTE FOR TRAINING AND RESEARCH (UNITAR)

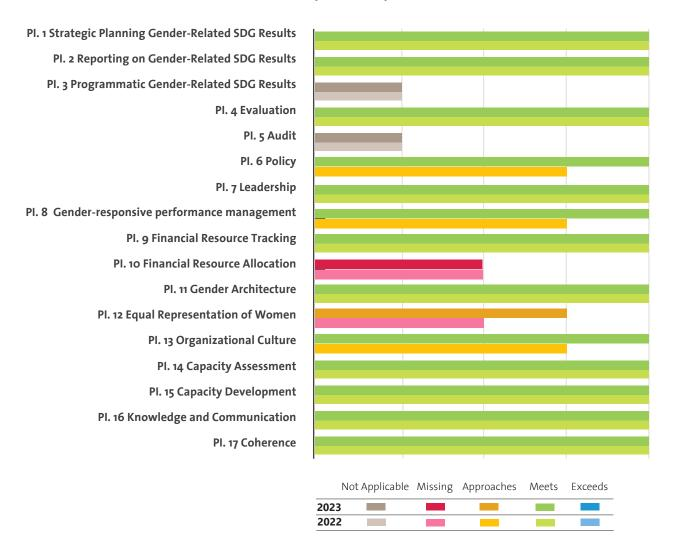
UN-SWAP 2.0 PERFORMANCE 2018-2023

The following three pages capture UNITAR's performance on UN-SWAP 2.0 indicators for 2018-2023.

In 2023, UNITAR met or exceeded the requirements for 13 out of 15 applicable performance indicators.



### **UN-SWAP 2.0 PERFORMANCE BY INDICATOR (2022-2023)**



### **PERFORMANCE HIGHLIGHTS IN 2023**

### **Most significant gains**

- UNITAR met the requirements for thirteen indicators.
- Significantly in 2023, UNITAR newly met the requirements for the Policy, Performance Management, and Organizational Culture indicators.

### **Areas for improvement**

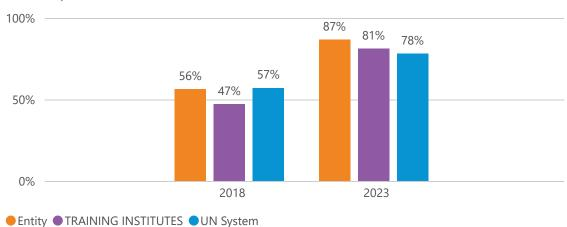
UN Women encourages UNITAR to prioritize the only indicator currently missing requirements: Financial Resource Allocation and the one indicator rated as approaching requirements: Equal Representation of Women.





## **COMPARISON OF OVERALL PERFORMANCE WITHIN THE UN SYSTEM, 2018-2023**

PERCENTAGE OF RATINGS MEETING/EXCEEDING REQUIREMENTS (NOT APPLICABLE RATINGS OMITTED)



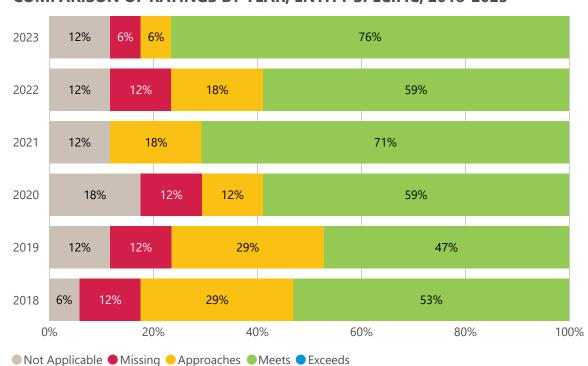
In both 2018 and 2023, UNITAR outperformed the Training institutes entities and the overall UN System on average.

# **COMPARISON OF RATINGS WITHIN THE UN SYSTEM, 2023**



In 2023, UNITAR met the requirements for more indicators than the averages of Training institutes entities and the UN System. The entity assessed more indicators applicable than similar entities, but didn't exceed any indicators yet.

# **COMPARISON OF RATINGS BY YEAR, ENTITY SPECIFIC, 2018-2023**



From 2018 to 2023, UNITAR sustained solid progress by meeting the requirements for a greater proportion of indicators.

In 2023, the entity improved upon its 2022 performance by meeting three additional indicators and by approaching one more indicator, marking its strongest UN-SWAP 2.0 performance to date.