# UNITED NATIONS OFFICE OF COUNTER-TERRORISM (UNOCT)

UN-SWAP 2.0 PERFORMANCE 2019-2023

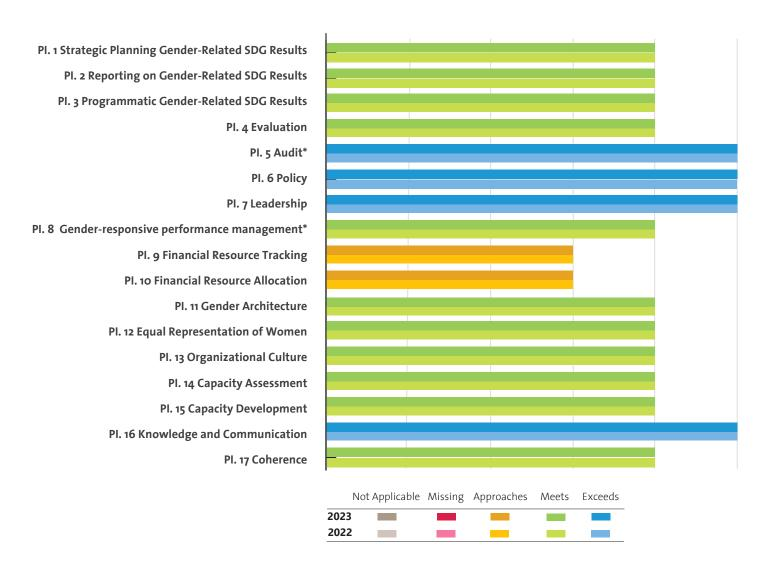
The following three pages capture UNOCT's performance on UN-SWAP 2.0 indicators for 2019-2023.

In 2023, UNOCT met or exceeded the requirements for 15 out of 17 applicable performance indicators.





#### **UN-SWAP 2.0 PERFORMANCE BY INDICATOR (2022-2023)**



#### **PERFORMANCE HIGHLIGHTS IN 2023**

#### **Most significant gains**

• UNOCT exceeded the requirements for four indicators and met them for another eleven indicators maintaining strong performance.

#### **Areas for improvement**

 UN Women encourages UNOCT to focus efforts on the two indicators rated as approaching requirements: Financial Resource Tracking and Financial Resource Allocation.

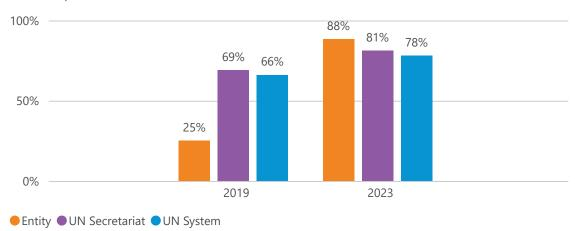
<sup>\*</sup> Performance Indicators 5 on Audit and 8 on Gender-responsive performance management are jointly reported for all UN Secretariat entities by OIOS and DMSPC, respectively.

## **UNOCT**



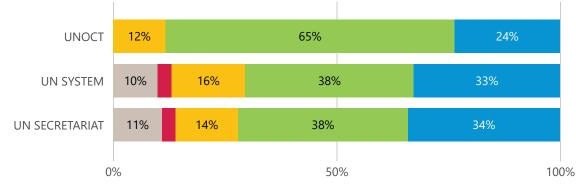
#### **COMPARISON OF OVERALL PERFORMANCE WITHIN THE UN SYSTEM, 2019-2023**

PERCENTAGE OF RATINGS MEETING/EXCEEDING REQUIREMENTS (NOT APPLICABLE RATINGS OMITTED)



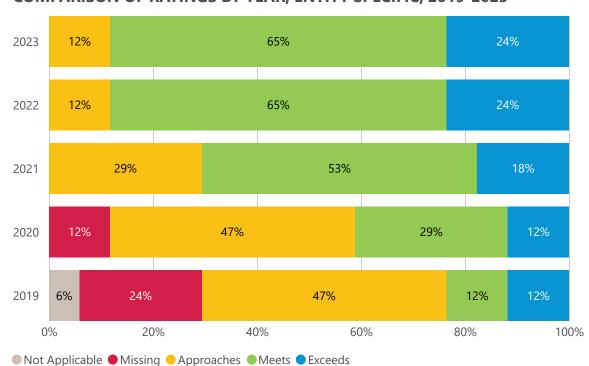
In 2019, the UN Secretariat entities and the overall UN System outperformed UNOCT on average. In 2023, UNOCT outperformed all others on average.





In 2023, UNOCT met the requirements for significantly more indicators as the UN Secretariat and the overall UN System. The entity did not miss the requirements for any indicators.

### **COMPARISON OF RATINGS BY YEAR, ENTITY SPECIFIC, 2019-2023**



From 2019 to 2023, UNOCT sustained solid progress by meeting and exceeding the requirements for greater proportion of indicators.

In 2023, UNOCT matched its 2022 performance with the strongest UN-SWAP 2.0 results to date.