UNITED NATIONS OFFICE FOR PROJECT SERVICES (UNOPS)

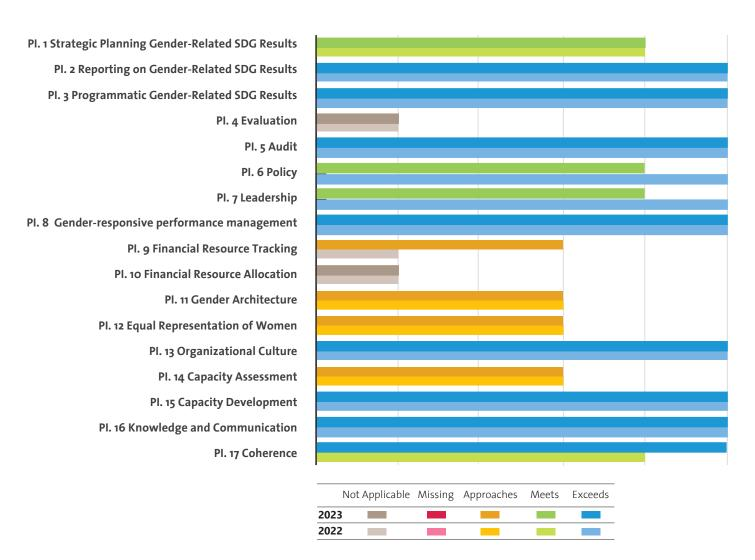
UN-SWAP 2.0 PERFORMANCE 2018-2023

The following three pages capture UNOPS's performance on UN-SWAP 2.0 indicators for 2018-2023.

In 2023, UNOPS met or exceeded the requirements for 11 out of 15 applicable performance indicators.



UN-SWAP 2.0 PERFORMANCE BY INDICATOR (2022-2023)



PERFORMANCE HIGHLIGHTS IN 2023

Most significant gains

 UNOPS exceeded the requirements for eight indicators and met them for another three indicators, maintaining a strong overall performance.

Areas for improvement

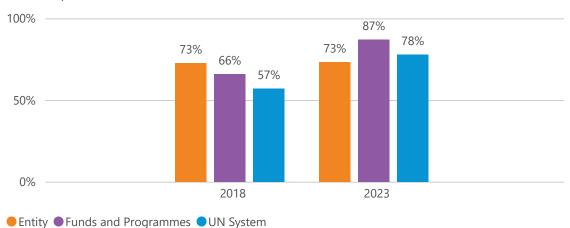
 UN Women encourages UNOPS to focus efforts on the four indicators rated as approaching requirements: Financial Resource Tracking, Gender architecture, Equal Representation of Women and Capacity Assessment.

UNOPS



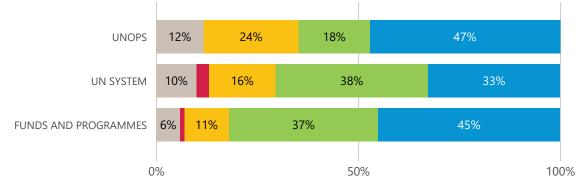
COMPARISON OF OVERALL PERFORMANCE WITHIN THE UN SYSTEM, 2018-2023

PERCENTAGE OF RATINGS MEETING/EXCEEDING REQUIREMENTS (NOT APPLICABLE RATINGS OMITTED)



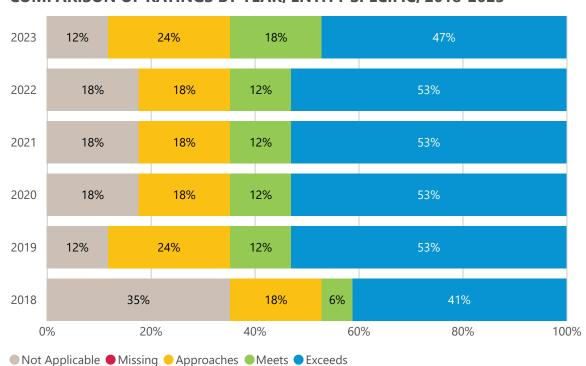
In 2018, the performance of UNOPS was above the averages of both the Funds and Programmes and the overall UN System. In 2023, UNOPS trailed the average performance in comparison.

COMPARISON OF RATINGS WITHIN THE UN SYSTEM, 2023



In 2023, UNOPS met or exceeded fewer indicators than the averages of the Funds and Programmes and the UN system as a whole. The entity scored more indicators as "approaching" requirements.

COMPARISON OF RATINGS BY YEAR, ENTITY SPECIFIC, 2018-2023



From 2018 to 2023, UNOPS made progress by consistently "exceeding" and "meeting" a larger proportion of indicators.

In 2023, UNOPS improved with moving one indicator, Financial Resource Tracking, from "not applicable" to "approaching" requirements, but declined with two indicators, Policy and Leadership, moving from "exceeding" to "meeting" requirements.