UNITED NATIONS UNIVERSITY (UNU)

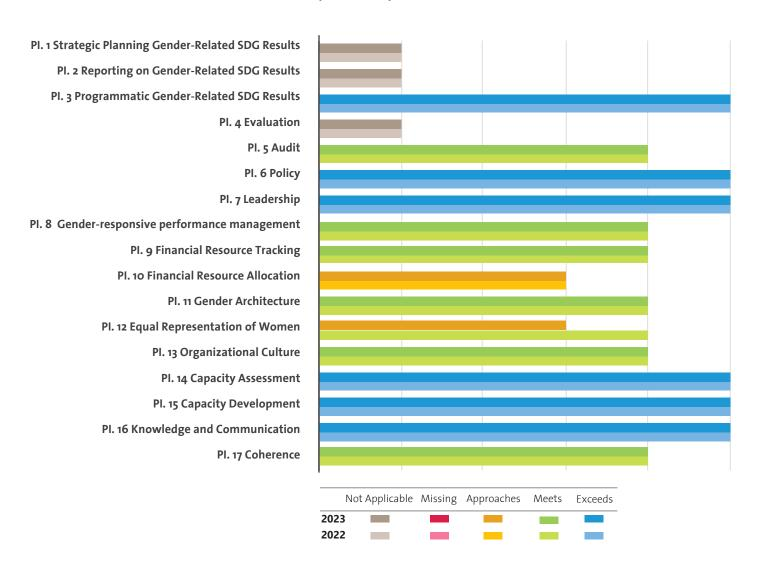
UN-SWAP 2.0 PERFORMANCE 2018-2023

The following three pages capture UNU's performance on UN-SWAP 2.0 indicators for 2018-2023.

In 2023, UNU met or exceeded the requirements for 12 out of 14 applicable performance indicators.



UN-SWAP 2.0 PERFORMANCE BY INDICATOR (2022-2023)



PERFORMANCE HIGHLIGHTS IN 2023

Most significant gains

 In 2023, UNU exceeded the requirements for six indicators and met them for another six.

Areas for improvement

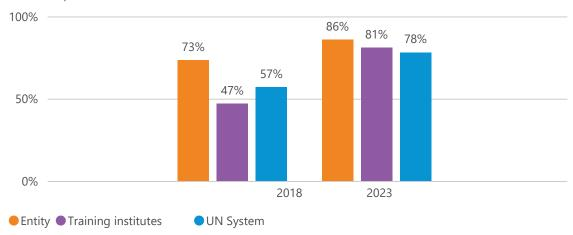
 UN Women encourages UNU to prioritize the two indicators currently approaching requirements: Financial resource allocation and Equal Representation of Women.





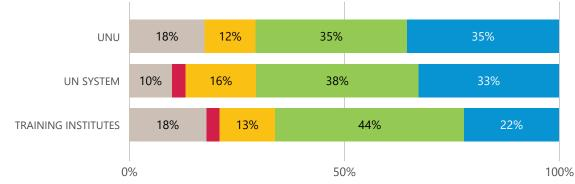
COMPARISON OF OVERALL PERFORMANCE WITHIN THE UN SYSTEM, 2018-2023

PERCENTAGE OF RATINGS MEETING/EXCEEDING REQUIREMENTS (NOT APPLICABLE RATINGS OMITTED)



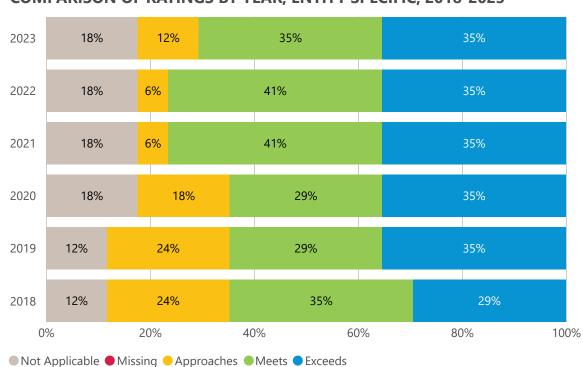
In both 2018 and 2023, UNU outperformed the Training institutes entities and the overall UN System on average.

COMPARISON OF RATINGS WITHIN THE UN SYSTEM, 2023



In 2023, UNU exceeded the requirements for more indicators than the averages of Training institutes entities and the overall UN System. The entity did not miss the requirements for any indicators.

COMPARISON OF RATINGS BY YEAR, ENTITY SPECIFIC, 2018-2023



From 2018 to 2023, UNU sustained solid progress by meeting and exceeding the requirements for a greater proportion of indicators.

In 2023, the entity slightly trailed its 2022 performance, with one indicator (Gender Parity) downgraded from meeting to approaching requirements.