WORLD FOOD PROGRAMME (WFP)

UN-SWAP 2.0 PERFORMANCE 2018-2023

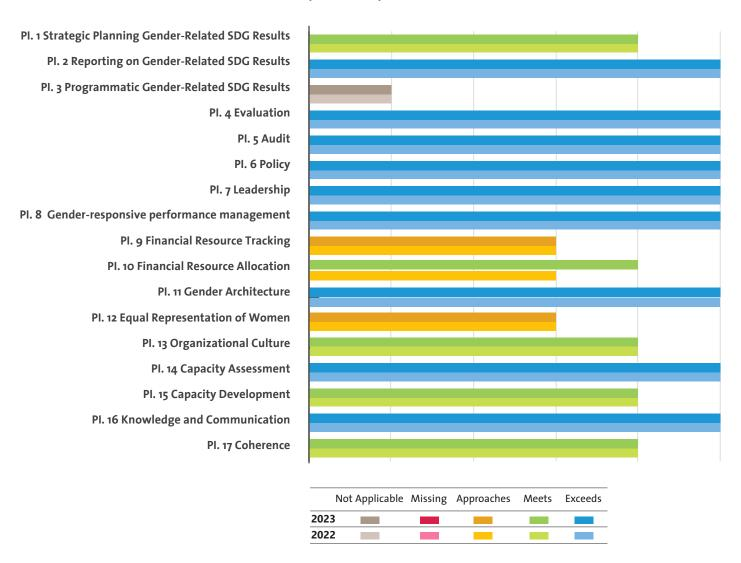
The following three pages capture WFP's performance on UN-SWAP 2.0 indicators for 2018-2023.

In 2023, WFP met or exceeded the requirements for 14 out of 16 applicable performance indicators.





UN-SWAP 2.0 PERFORMANCE BY INDICATOR (2022-2023)



PERFORMANCE HIGHLIGHTS IN 2023

Most significant gains

- WFP exceeded the requirements for nine indicators and met them for another five indicators.
- Significantly in 2023, WFP newly met the requirements for the Finanacial Resource Tracking indicator.

Areas for improvement

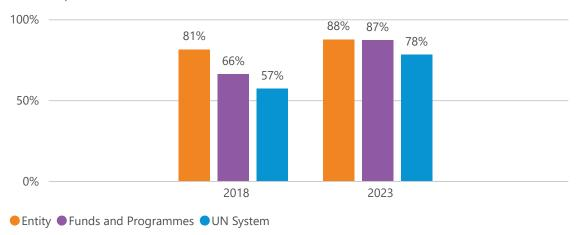
 UN Women encourages WFP to focus efforts on the two indicators that are currently rated as approaching requirements: Financial Resource Tracking, and Equal Representation of Women.





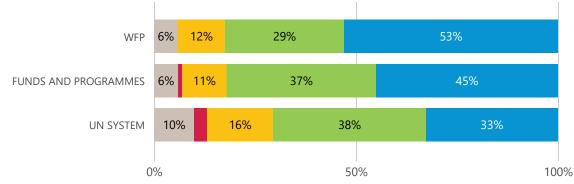
COMPARISON OF OVERALL PERFORMANCE WITHIN THE UN SYSTEM, 2018-2023

PERCENTAGE OF RATINGS MEETING/EXCEEDING REQUIREMENTSS (NOT APPLICABLE RATINGS OMITTED)



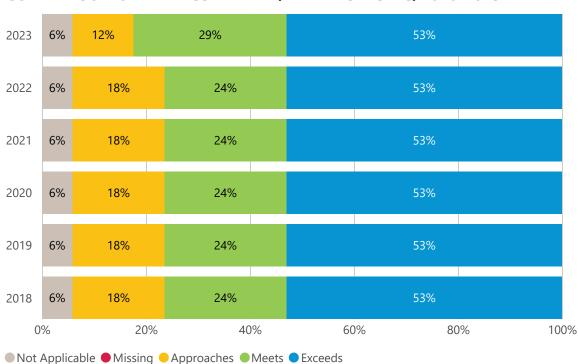
In both 2018 and 2023, WFP outperformed the averages of the Funds and Programmes and the overall UN System.

COMPARISON OF RATINGS WITHIN THE UN SYSTEM, 2023



In 2023, WFP exceeded the requirements for more indicators than the averages of the Funds and Programmes and the overall UN System. The entity did not miss the requirements for any indicators.

COMPARISON OF RATINGS BY YEAR, ENTITY SPECIFIC, 2018-2023



From 2018 to 2023, WFP maintained solid progress by meeting or exceeding the requirements for a large proportion of indicators.

In 2023, the entity achieved its strongest UN-SWAP 2.0 performance to date.