



2012 SIGI

Social Institutions and Gender Index

UNDERSTANDING THE DRIVERS
OF GENDER INEQUALITY



TABLE OF CONTENTS

	ABOUT THE OECD DEVELOPMENT CENTRE	p.	3
	KEY FINDINGS	p.	4
	Despite promising progress in some areas, underlying discrimination against women persists	p.	4
	Policies can change discriminatory social institutions	p.	5
	SIGI 2012 : SCORES BY REGION	p.	6
	2012 SOCIAL INSTITUTIONS AND GENDER INDEX	p.	7
	An innovative tool to understand gender equality		
	CONCEPTUAL FRAMEWORK AND METHODOLOGY	p.	8
	Composition of the 2012 SIGI	p.	8
	What is the 2012 SIGI capturing and why?	p.	9
	What are social institutions?	p.	10
	The selection of variables	p.	10
	The construction of the 2012 SIGI	p.	10
	2012 RANKING AND SCORES	p.	12
	Regional spotlight:		
	LATIN AMERICA AND THE CARIBBEAN	p.	14
	EAST ASIA AND THE PACIFIC	p.	16
Y A	EUROPE AND CENTRAL ASIA	p.	18
×	SOUTH ASIA	p.	20
	MIDDLE EAST AND NORTH AFRICA	p.	22
	SUB-SAHARAN AFRICA	p.	24
*			
	HOW CAN THE SIGI BE USED?	p.	26
	APPENDIX A: 2012 SIGI VARIABLES AND DATA SOURCES	p.	30
	REFERENCES AND FURTHER READING	p.	34

The opinions expressed and arguments employed in this document are the sole responsibility of the authors and do not necessarily reflect those of the OECD or of the governments of its member countries.

ABOUT THE OECD DEVELOPMENT CENTRE

The Development Centre of the Organisation for Economic Co-operation and Development was established by decision of the OECD Council on 23 October 1962 and comprises 24 member countries of the OECD: Austria, Belgium, Chile, the Czech Republic, Finland, France, Germany, Iceland, Ireland, Israel, Italy, Korea, Luxembourg, Mexico, the Netherlands, Norway, Poland, Portugal, Slovak Republic, Spain, Sweden, Switzerland, Turkey and the United Kingdom. In addition, the following non-OECD countries are members of the Development Centre: Brazil (since March 1994); India (February 2001); Romania (October 2004); Thailand (March 2005); South Africa (May 2006); Egypt and Viet Nam (March 2008); Colombia (July 2008); Indonesia (February 2009); Costa Rica, Mauritius, Morocco and Peru (March 2009), the Dominican Republic (November 2009), Senegal (February 2011), and Argentina and Cape Verde (March 2011). The Commission of the European Communities also takes part in the Centre's Governing Board.

The Development Centre, whose membership is open to both OECD and non-OECD countries, occupies a unique place within the OECD and in the international community. Members finance the Centre and serve on its Governing Board, which sets the biennial work programme and oversees its implementation. The Centre links OECD members with developing and emerging economies and fosters debate and discussion to seek creative policy solutions to emerging global issues and development challenges. Participants in Centre events are invited in their personal capacity. A small core of staff works with experts and institutions from the OECD and partner countries to fulfil the Centre's work programme. The results are discussed in informal expert and policy dialogue meetings, and are published in a range of high-quality products for the research and policy communities. The Centre's Study Series presents in-depth analyses of major development issues. Policy Briefs and Policy Insights summarise major conclusions for policy makers; Working Papers deal with the more technical aspects of the Centre's work. For an overview of the Centre's activities, please see www.oecd.org/dev.

Key Findings

DESPITE PROMISING PROGRESS IN SOME AREAS, UNDERLYING DISCRIMINATION AGAINST WOMEN PERSISTS



The 2012 Social Institutions and Gender Index (SIGI) shows that countries have made promising progress in tackling discriminatory social institutions in some areas. For countries scored in the 2012 SIGI:

- The average prevalence of early marriage across countries has decreased to 17% in 2012 from 21% in 2009.
- The number of countries with specific legislation to combat domestic violence has more than doubled from 21 in 2009 to 53 in 2012.
- ♦ 23 out of the 35 countries where missing women was identified as a concern in 2009 have shown improvement in 2012.
- 29 countries have quotas to promote women's political participation at both national and sub-national levels.



Despite positive steps, pervasive and persistent social institutions continue to limit women and girls' horizons in all regions ranked in the 2012 SIGI.

- ♦ 86 out of 121 countries scored in the 2012 SIGI have discriminatory inheritance laws or practices.
- Women's reproductive autonomy is restricted: on average, 1 in 5 women has an unmet need for family planning.
- ◆ Despite the introduction of laws, attitudes that normalise violence against women persist. On average, for the countries scored in the SIGI, around 1 in 2 women believe domestic violence is justified in certain circumstances.
- On average, women hold only 15% of land titles for countries where data is available.



Latin America and the Caribbean shows the lowest level of overall discrimination against women in the 2012 SIGI rankings. South Asia has improved its position from the lowest ranked region in 2009 to the fourth ranked region in 2012.

This is largely due to the introduction of laws to combat violence against women, decline in early marriage, introduction of quotas to promote women's political participation and improvement in son bias for some countries in the region.

Sub-Saharan Africa shows the highest level of discrimination. Europe and Central Asia has moved from the top ranking region in the 2009 SIGI to the third ranked region in the 2012 edition. This is largely due to a growing problem of son bias in some parts of the region and the absence of quotas to promote women's equal political participation.



POLICIES CAN CHANGE DISCRIMINATORY SOCIAL INSTITUTIONS



Top-ranking countries have addressed discriminatory social institutions by ensuring gender equality in the family, land and property rights, introducing measures to improve women's access to credit, introducing and implementing strong laws and programmes to combat violence against women, ensuring women's access to reproductive health services, removing restrictions on women's access to public space and introducing laws to promote women's political participation at a national or sub-national level.

A three-pronged approach to tackling discriminatory social institutions is required.

1. Legal reform

- ♦ Harmonisation, full implementation and enforcement of laws to guarantee equality and protection from harmful practices and violence
- Provision of judicial training, legal services, awareness-raising and legal literacy programmes

2. Community mobilisation and empowerment

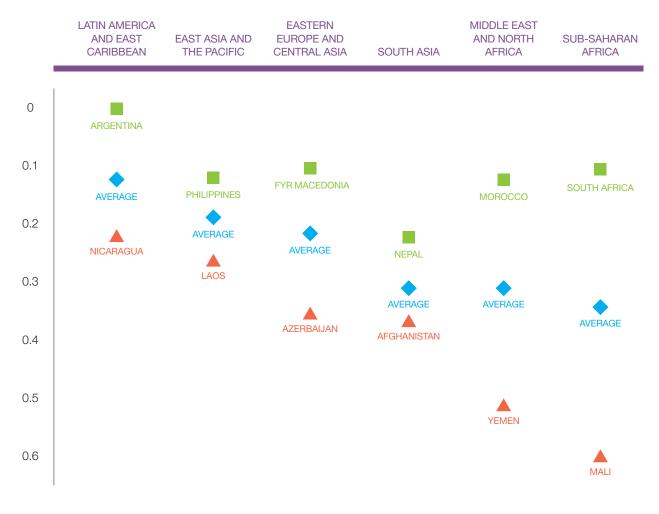
- Public awareness and community mobilisation activities to tackle attitudes and shift norms
- Support networks and skills development to address knowledge gaps and attitudes

3. Economic support and incentives

- Cash transfers and stipends to change practices
- ♦ Income-generating support and opportunities to remove economic constraints

2012 SIGI : Scores by regions





0 = low discrimination

1 = high discrimination

2012 SIGI

AN INNOVATIVE TOOL TO UNDERSTAND GENDER INEQUALITY

There is widespread consensus that gender equality is a prerequisite for development, growth and poverty reduction. In recent decades, policy makers and researchers have increasingly turned attention and resources to closing gender gaps on key economic and social indicators, yet at the same time have grappled with questions as to why gender inequalities persist. Discriminatory social institutions – social norms, practices, formal and informal laws – have gained prominence as a useful analytical framework to illuminate what drives gender inequalities and development outcomes more broadly.

The Social Institutions and Gender Index (SIGI), launched in 2009 by the OECD Development Centre, was the first attempt to capture, quantify and measure social institutions that discriminate against women and girls. SIGI was created to complement other existing gender indices. While other indices such as the UNDP Gender Inequality Index and the World Economic Forum Global Gender Gap Index measure gender inequality in terms of outcomes such as education attainment or labour market participation, the SIGI's innovative focus on the underlying social institutions that influence gender roles and relations provides additional insight into the causes of gender inequality. By applying SIGI to issues as diverse as employment, food security and achievement of the MDGs, the OECD Development Centre has shown that countries which display higher levels of discrimination against women are also performing more poorly on a range of development indicators. Greater attention from policy makers and donors on targeting discriminatory social institutions will not only empower women and girls and secure their fundamental human rights, but also contribute to poverty reduction, economic growth and development.

As a composite index, the SIGI and its sub-indices provide powerful and interpretable tools to compare the level of underlying discrimination against women across non-OECD countries, allowing cross-country, regional and sub-regional analyses. The scores and ranking of each country are also complemented with detailed country notes which set the context and describe how social institutions discriminate against women with country-specific information.

Since the launch of the SIGI in 2009, many countries have introduced reforms and programmes to tackle discriminatory social institutions. These reforms include the introduction of comprehensive legislation to tackle gender-based violence, laws to establish an equal minimum age of marriage for men and women, awareness-raising programmes to shift attitudes on son bias or legal literacy programmes to improve women's access to resources. Furthermore, data sources on discriminatory social institutions have been gradually improving. For example, there is now more data on the prevalence of and attitudes regarding domestic violence. The 2012 SIGI takes advantage of improved data sources and reflects changes in laws and practice. The 2012 SIGI has also provided an opportunity to further strengthen the index through

The 2012 SIGI has also provided an opportunity to further strengthen the index through the addition and revision of some variables and the scoring framework.

This document sets out a summary of the 2012 SIGI framework and methodology, the overall rankings for 2012, analysis for each region and an overview of how the SIGI can be used.



Conceptual framework and methodology

COMPOSITION OF 2012 SIGI

2012 SIGI Sub-index

Variables

The following section provides a brief overview of the methodological and conceptual framework for the 2012 SIGI. For further detail on the methodology and technical construction of the 2012 SIGI, please see the full 2012 SIGI Methodological and Technical Background Paper at www.genderindex.org.



LEGAL AGE OF MARRIAGE
EARLY MARRIAGE
PARENTAL AUTHORITY
INHERITANCE



VIOLENCE AGAINST WOMEN (LAWS, ATTITUDES AND PREVALENCE) FEMALE GENITAL MUTILATION REPRODUCTIVE INTEGRITY



MISSING WOMEN
FERTILITY PREFERENCES



ACCESS TO LAND
ACCESS TO PROPERTY OTHER
THAN LAND
ACCESS TO CREDIT



ACCESS TO PUBLIC SPACE POLITICAL VOICE



WHAT IS 2012 SIGI CAPTURING AND WHY?

The 2012 SIGI is composed of five equally weighted sub-indices which each represent a distinct dimension of discrimination against women. Each SIGI sub-index is theoretically justified based on its relationship with gender inequalities in outcomes such as education or employment or broader development outcomes such as child malnutrition.

What are we capturing?

Why?

Social institutions that limit and restrict women's decision-making power and status in the household and the family Women's low status in the family is linked to reduced educational attainment and economic outcomes for women and girls

Women's lower bargaining power in the household is linked to increased child malnutrition and inter-generational transfer of poverty

Early marriage is linked to higher adolescent fertility rate, high maternal mortality and higher infant mortality

Social institutions that limit and restrict women and girls' control over their bodies Violence against women is linked to reduced access to economic resources in the household and economic opportunities outside the household

Violence against women and lack of access to reproductive health is linked to poor health outcomes for women and girls, including maternal mortality and vulnerability to HIV

Social Institutions that foster intra-household bias towards sons and the devaluation of daughters

Potential demographic crises and serious social consequences stemming from skewed sex-ratios

Son bias is linked to reduced educational attainment and economic opportunities for girls

Social institutions which restrict women's access to, control of, and entitlement over economic and natural resources Women's lack of access to resources is linked to reduced economic opportunities

Women's lack of control over assets is linked to lower investment in family nutrition and welfare and greater vulnerability of families to poverty

Women's lack of ownership and control over productive assets is linked to lower agricultural production and food insecurity

Social institutions that restrict women's access to, participation and voice in the public and social spheres Women's restricted access to public space is linked to limited access to education and economic opportunities

Women's participation in public decision making is linked with the accountability of governments

WHAT ARE SOCIAL INSTITUTIONS?

The concept of social institutions has been adopted by several disciplines to draw attention to the role of "culture" or social relations in limiting or enabling individual or collective agency. The most prominent theorist of social institutions, North, describes institutions as "the humanly devised constraints that structure political, economic and social interaction. They consist of both informal constraints (sanctions, taboos, customs, traditions, and codes of conduct), and formal rules (constitutions, laws, property rights).¹ The "social" aspect of social institutions refers to the way in which formal laws, informal laws, social norms and practices influence social relations or human interactions. By focusing on the "social" element of institutions, the SIGI seeks to uncover the extent to which the institutions that govern social behaviour and relationships, particularly gender roles and relations, have an impact on development outcomes.

Social institutions are not fixed, and there are often significant variations within countries, regions and communities. They are also in constant flux and can change over time, albeit slowly. While social institutions in themselves are not inherently good or bad, discriminatory social institutions are those that restrict or exclude women and girls and consequently curtail their access to opportunities, resources and power. Through their influence on the unequal distribution of power between men and women in the private sphere of the family, in the economic sphere, and in public life, discriminatory social institutions constrain the opportunities of men and women and their capabilities to live the life they wish to. It is on these discriminatory social institutions that the SIGI is focused.

THE SELECTION OF VARIABLES

Based on the conceptual framework for the 2012 SIGI, variables have been selected on the following criteria:

Conceptual relevance:

the variable should be strongly related to the conceptual framework of discriminatory social institutions and the variables should measure what they are intended to capture.

Capture an underlying factor of gender inequality:

the variable should capture an underlying factor leading to unequal outcomes for women and men.

Data quality, availability and coverage:

the variable should be based on data that is reliable, ideally the data should be standardised across countries and have extensive coverage across the SIGI countries.

Distinct:

each variable should measure a distinct discriminatory institution and should add new information not measured by other variables.

Statistical association:

variables in one sub-index should be statistically associated although not redundant, to ensure they are capturing a similar phenomenon.

The changes in the composition of the 2009 and 2012 editions of SIGI are the removal of the Polygamy (Discriminatory Family Code) and Freedom of Dress (Restricted Civil Liberties) variables and the addition of Reproductive Integrity (Restricted Physical Integrity), Fertility Preferences (Son Bias), Legal Age of Marriage (Discriminatory Family Code) Access to Public Space (Restricted Civil Liberties) and Political Voice (Restricted Civil Liberties) variables. Attitudinal and prevalence data has also been added to the Violence Against Women variable where available.

THE CONSTRUCTION OF 2012 SIGI

COUNTRY SELECTION

Countries are included in the SIGI if they meet the following criteria:

SOCIAL INSTITUTIONS ARE FORMAL AND INFORMAL LAWS,

SOCIAL NORMS AND PRACTICES THAT INFLUENCE THE DECISIONS, CHOICES AND BEHAVIOURS OF

- non-OECD or non-European Union countries;
- population of more than 1 million;
- availability of data on discriminatory social institutions.

The selection of non-OECD and non-European Union countries is not based on the justification that discriminatory social institutions do not exist in these countries. Discriminatory social institutions exist in various forms across all countries and indeed, data from several surveys indicates that discriminatory attitudes and practices exist across all OECD and European Union countries. However, the OECD Development Centre's rationale for measuring discriminatory social institutions is to understand their impact on gender and development outcomes and as such, the primary focus of the SIGI is on developing countries or countries which have undergone rapid development in recent years. Another reason why OECD countries are excluded is that the primary role of the OECD Development Centre is to produce analysis relating to non-OECD countries. The justification for excluding countries with population less than 1 million is limited data availability on discriminatory social institutions for these countries. However, as data sources are gradually improving for smaller countries and statistical offices are increasingly collecting gender-disaggregated data, it is envisaged that smaller countries will be included in future editions of the SIGI.



THE DEVELOPMENT OF THE 2012 SIGI HAS INVOLVED SEVERAL STAGES WHICH HAVE TAKEN PLACE BETWEEN 2010 AND 2012, SET OUT IN THE DIAGRAM BELOW.

Each stage set out in the diagram below has taken place with consultation and input from key experts.

STAGE 1

SELECTION OF COUNTRIES



STAGE 2

COUNTRY NOTE RESEARCH AND ASSESSMENT OF DATA AVAILABILITY



STAGE 3

SELECTION OF VARIABLES



STAGE 4

VALIDATION OF COUNTRY NOTE DATA
WITH REGIONAL AND IN-COUNTRY
EXPERTS



STAGE 5

CODING OF DATA INTO THE GENDER, INSTITUTIONS AND DEVELOPMENT DATABASE



STAGE 6

CALCULATING THE 5 SUB-INDICES STATISTICAL TESTS AND PCA



STAGE 7

CONSTRUCTION OF THE SIGI AND RANKINGS

Want to change the indicators and weights of the SIGI?

The 'Build Your Own SIGI' function of www.my.genderindex.org allows you to remove sub-indices and change the weights. Scores and rankings are updated automatically and featured on an interactive map.

DATA. VARIABLES AND CODING

The main source of data for the coding of variables for the 2012 SIGI are the SIGI country notes, available on www.genderindex.org. The country notes contain fully-referenced qualitative and quantitative information relevant to discriminatory social institutions, organised by the sub-indices and variables of the 2012 SIGI.

For a full explanation of variables, data sources and the coding framework, please see Appendix A.

THE TECHNICAL CONSTRUCTION OF 2012 SIGI

Step 1:

For each sub-index, we want to combine variables that are assumed to belong to one dimension of discrimination against women. The statistical association and correspondence of the variables in each sub-index is tested to ensure the variables belong to a distinct dimension of discrimination against women. This is undertaken using two tools. The first tool is a Kendall Tau b rank correlation analysis. The second tool is a Multiple joint Correspondence Analysis (MCA). The variables for each sub-index of the 2012 SIGI were found to be statistically associated and have a significant degree of correspondence.

Step 2:

Each sub-index is constructed to provide a summary measure for each dimension of social institutions.

The construction of each sub-index consists of aggregating the variables with a reasonable weighting scheme. This is done through a polychoric Principal Component Analysis (PCA). The weights capture the contribution of each variable to the phenomenon of discrimination that the sub-index is intended to capture. For more information about the weights, please see the full SIGI 2012 Methodological and Technical Background Paper.

Step 3:

The SIGI is an unweighted average of a non-linear function of the sub-indices. We use equal weights for the sub-indices, as we see no reason for valuing one of the dimensions more or less than the other. The non-linear function arises because we assume that inequality related to gender corresponds to deprivation experienced by the affected women, and that deprivation increases more than proportionally when inequality increases. Thus, high inequality is penalised in every dimension. The non-linearity also means that the SIGI does not allow for total compensation among sub-indices, but permits partial compensation. Partial compensation implies that high inequality in one dimension can be only partially compensated with low inequality on another dimension.

The value of the 2012 SIGI for a given country is calculated as follows:

$$\begin{aligned} \text{SIGI} &= \frac{1}{5} \left(\text{SubindexFamilyCode} \right)^2 + \frac{1}{5} \left(\text{SubindexPhysicalIntegrity} \right)^2 + \\ & \frac{1}{5} \left(\text{SubindexSonBias} \right)^2 + \frac{1}{5} \left(\text{SubindexCivilLiberties} \right)^2 + \\ & \frac{1}{5} \left(\text{SubindexResourceEntitlement} \right)^2 \end{aligned}$$

Note that a country is only scored for a sub-index or the 2012 SIGI if it has data for all variables. Countries with missing data are not ranked in the 2012 SIGI or for the sub-index where there is missing data for one or more variables.



Ranking and scores

DISCRIMINATION AGAINST WOMEN IN 2012

The following table sets out the scores and rankings for the 2012 SIGI and also provides the country ranking from 2009. Overall, Latin America and the Caribbean has a strong performance as the top-ranking region. Nine out of the ten bottom-ranked countries are from Sub-Saharan Africa. South Asian countries have generally improved their position between the 2009 and 2012 SIGI. Europe and Central Asia moved from the top ranked region in 2009 to the third ranked region in 2012.

Changes in rankings between 2009 and 2012 should be interpreted with caution for several reasons. Firstly, a genuine comparison is not possible due to the change in variables and methodology between the 2009 and 2012 editions of the SIGI. Secondly, a comparison is further limited due to the improvement in data sources on discriminatory social institutions between 2009 and 2012. An improvement in score between 2009 and 2012 could be due to better quality data, rather than an improvement in discriminatory social institutions. Finally, there is a difference between the number of countries ranked in 2009 and 2012. Due to the addition of variables and new data, some countries that were ranked in 2009 have not been ranked in 2012 and vice versa.


Countries and economies not ranked in 2012, but ranked in 2009:

Algeria; Bahrain; Bhutan; Botswana; Central African Republic; Croatia; Equatorial Guinea; Eritrea; Fiji; Hong Kong Special Administrative Region of China; Iran, Islamic Republic of; Kuwait; Libya; Mauritius; Papua

New Guinea; Peru; Russian Federation; Singapore; United Arab Emirates; Uruguay; and Zimbabwe.

2012 SIGI rank out of 86 countries	Country	2012 SIGI score (rounded)	2009 SIGI rank out of 102 countries
1	Argentina	0.0069	4
2	Costa Rica	0.0220	5
3	Paraguay	0.0645	1
4	South Africa	0.1035	49
5	Former Yugoslav Republic of Macedonia	0.1047	23
6	Cuba	0.1062	22
7	Trinidad and Tobago	0.1070	29
8	Brazil	0.1092	24
9	Dominican Republic	0.1117	40
10	El Salvador	0.1158	8
11	Serbia	0.1180	*
12	Philippines	0.1200	7
13	Cambodia	0.1213	27
14	Kazakhstan	0.1220	3
15	Belarus	0.1257	19
16	Venezuela	0.1258	15
17	Morocco	0.1267	43
18	Honduras	0.1311	36
19	Ecuador	0.1314	9
20	Bolivia	0.1336	13
21	Namibia	0.1358	47
22	Tunisia	0.1359	25
23	Mongolia	0.1430	39
24	Bosnia and Herzegovina	0.1433	*
25	Thailand	0.1475	16
26	Colombia	0.1477	18
27	Ukraine	0.1522	10
28	Rwanda	0.1543	66
29	Republic of Moldova	0.1602	12
30	Madagascar	0.1679	46
31	Haiti	0.1698	*
32	Indonesia	0.1743	55
33	Kyrgyzstan	0.1761	30
34	Jamaica	0.2077	42
35	Guatemala	0.2128	34
36	Nepal	0.2154	65
37	Nicaragua	0.2167	28
38	Malawi	0.2178	60
39	Mozambique	0.2200	77
40	Tajikistan	0.2246	35
41	Senegal	0.2304	52
42	China	0.2388	31
43	Viet Nam	0.2393	83
44	Myanmar	0.2405	41

45 Guinea-Bissau 0.2443 * 46 Kenya 0.2487 57 47 Tanzania 0.2521 53 48 Mauritania 0.2545 61 49 Lao People's 0.2599 38 Democratic Republic 50 Ghana 0.2622 54 51 Burundi 0.2755 50 52 Albania 0.2798 45 53 Sri Lanka 0.2798 45 54 Armenia 0.2854 32 55 Pakistan 0.2934 94 56 India 0.30469 96 67 Uzbekistan 0.3050 85 59 Iraq 0.3175 93 60 Georgia 0.3382 33 61 Côte d'Ivoire 0.3402 58 62 Liberia 0.3442 87 63 Bangladesh 0.3524 90 64 Ethiopia 0.3578 82 66 Sierra Leone 0.3610 100 67 Togo 0.3612 78 68 Azerbaijan 0.3625 37 69 Alghanistan 0.3625 37 69 Alghanistan 0.3626 37 71 Cameroon 0.3706 81 72 Niger 0.3722 67 73 Uganda 0.3836 73 74 Swaziland 0.3947 69 75 Gabon 0.4289 84 68 Guinea 0.4401 88 79 Nigeria 0.4422 86 80 Chad 0.4530 97 81 Benin 0.4567 74 82 Somalia 0.4992 * 83 Yernen 0.5062 98 84 Democratic Republic 0.5134 79 86 Democratic Republic 0.5134 79 87 Somalia 0.4492 86 86 Democratic Republic 0.5134 79 86 Democratic Republic 0.5134 79 86 Mali 0.6011 99	2012 SIGI rank out of 86 countries	Country	2012 SIGI score (rounded)	2009 SIGI rank out of 102 countries
46 Kenya 0.2487 57 47 Tanzania 0.2521 53 48 Mauritania 0.2545 61 49 Lao People's Democratic Republic 50 Ghana 0.2622 54 51 Burundi 0.2755 50 52 Albania 0.2793 51 53 Sri Lanka 0.2798 45 54 Armenia 0.2854 32 55 Pakistan 0.2934 94 56 India 0.30469 96 57 Uzbekistan 0.30474 * 58 Zambia 0.3050 85 59 Iraq 0.3175 93 60 Georgia 0.3382 33 61 Côte d'Ivoire 0.3402 58 62 Liberia 0.3442 87 63 Bangladesh 0.3524 90 64 Ethiopia 0.3536 89 65 Egypt 0.3578 82 66 Sierra Leone 0.3610 100 67 Togo 0.3612 78 68 Azerbaijan 0.3625 37 69 Afghanistan 0.3625 37 69 Afghanistan 0.3636 73 71 Cameroon 0.3706 81 72 Niger 0.3722 67 73 Uganda 0.3836 73 74 Swaziland 0.3947 69 75 Gabon 0.4289 84 78 Guinea 0.4401 88 79 Nigeria 0.4422 86 80 Chad 0.4530 97 81 Benin 0.4567 74 82 Somalia 0.4992 * 83 Yernen 0.5062 98 84 Democratic Republic 0.5134 79 86 Democratic Republic 0.5134 79 87 Jenes 20 2546 102				
47 Tanzania 0.2521 53 48 Mauritania 0.2545 61 49 Lao People's Democratic Republic 0.2599 38 50 Ghana 0.2622 54 51 Burundi 0.2755 50 52 Albania 0.2793 51 53 Sri Lanka 0.2798 45 54 Armenia 0.2854 32 55 Pakistan 0.2934 94 56 India 0.30469 96 57 Uzbekistan 0.30474 * 58 Zambia 0.3050 85 59 Iraq 0.3175 93 60 Georgia 0.382 33 61 Côte d'Ivoire 0.3402 58 62 Liberia 0.3424 87 63 Bangladesh 0.3524 90 64 Ethiopia 0.3536 89 65 Egypt <td< td=""><td>45</td><td>Guinea-Bissau</td><td>0.2443</td><td>*</td></td<>	45	Guinea-Bissau	0.2443	*
48 Mauritania 0.2545 61 49 Lao People's Democratic Republic 0.2599 38 50 Ghana 0.2622 54 51 Burundi 0.2755 50 52 Albania 0.2793 51 53 Sri Lanka 0.2798 45 54 Armenia 0.2854 32 55 Pakistan 0.2934 94 56 India 0.30469 96 57 Uzbekistan 0.30474 * 58 Zambia 0.3050 85 59 Iraq 0.3175 93 60 Georgia 0.3382 33 61 Côte d'Ivoire 0.3402 58 62 Liberia 0.3442 87 63 Bangladesh 0.3524 90 64 Ethiopia 0.3536 89 65 Egypt 0.3610 100 67 Togo 0	46	Kenya	0.2487	57
49 Lao People's Democratic Republic 0.2599 38 50 Ghana 0.2622 54 51 Burundi 0.2755 50 52 Albania 0.2793 51 53 Sri Lanka 0.2798 45 54 Armenia 0.2864 32 55 Pakistan 0.2934 94 56 India 0.30469 96 57 Uzbekistan 0.30474 * 58 Zambia 0.3050 85 59 Iraq 0.3175 93 60 Georgia 0.3382 33 61 Côte d'Ivoire 0.3402 58 62 Liberia 0.3442 87 63 Bangladesh 0.3524 90 64 Ethiopia 0.3536 89 65 Egypt 0.3578 82 66 Sierra Leone 0.3610 100 67 Togo <td< td=""><td>47</td><td>Tanzania</td><td>0.2521</td><td>53</td></td<>	47	Tanzania	0.2521	53
Democratic Republic 50 Ghana 0.2622 54 51 Burundi 0.2755 50 52 Albania 0.2793 51 53 Sri Lanka 0.2798 45 54 Armenia 0.2854 32 55 Pakistan 0.2934 94 56 India 0.30469 96 57 Uzbekistan 0.30474 * 58 Zambia 0.3050 85 59 Iraq 0.3175 93 60 Georgia 0.3382 33 61 Côte d'Ivoire 0.3402 58 62 Liberia 0.3442 87 63 Bangladesh 0.3524 90 64 Ethiopia 0.3536 89 65 Egypt 0.3578 82 66 Sierra Leone 0.3610 100 67 Togo 0.3612 78 68	48	Mauritania	0.2545	61
51 Burundi 0.2755 50 52 Albania 0.2793 51 53 Sri Lanka 0.2798 45 54 Armenia 0.2854 32 55 Pakistan 0.2934 94 56 India 0.30469 96 57 Uzbekistan 0.30469 96 57 Uzbekistan 0.30469 96 57 Uzbekistan 0.30469 96 57 Uzbekistan 0.3050 85 59 Iraq 0.3175 93 60 Georgia 0.3382 33 61 Côte d'Ivoire 0.3402 58 62 Liberia 0.3422 87 63 Bangladesh 0.3524 90 64 Ethiopia 0.3536 89 65 Egypt 0.3578 82 66 Sierra Leone 0.3610 100 67 Togo 0.3612 <td>49</td> <td>'</td> <td>0.2599</td> <td>38</td>	49	'	0.2599	38
52 Albania 0.2798 45 53 Sri Lanka 0.2798 45 54 Armenia 0.2854 32 55 Pakistan 0.2934 94 56 India 0.30469 96 57 Uzbekistan 0.30474 * 58 Zambia 0.3050 85 59 Iraq 0.3175 93 60 Georgia 0.3382 33 61 Côte d'Ivoire 0.3402 58 62 Liberia 0.3442 87 63 Bangladesh 0.3524 90 64 Ethiopia 0.3536 89 65 Egypt 0.3578 82 66 Sierra Leone 0.3610 100 67 Togo 0.3612 78 68 Azerbaijan 0.3625 37 69 Afghanistan 0.3631 101 70 Burkina Faso 0.3692 <td>50</td> <td>Ghana</td> <td>0.2622</td> <td>54</td>	50	Ghana	0.2622	54
53 Sri Lanka 0.2798 45 54 Armenia 0.2854 32 55 Pakistan 0.2934 94 56 India 0.30469 96 57 Uzbekistan 0.30474 * 58 Zambia 0.3050 85 59 Iraq 0.3175 93 60 Georgia 0.3382 33 61 Côte d'Ivoire 0.3402 58 62 Liberia 0.3442 87 63 Bangladesh 0.3524 90 64 Ethiopia 0.3536 89 65 Egypt 0.3578 82 66 Sierra Leone 0.3610 100 67 Togo 0.3612 78 68 Azerbaijan 0.3625 37 69 Afghanistan 0.3631 101 70 Burkina Faso 0.3692 63 71 Cameroon 0.3722 </td <td>51</td> <td>Burundi</td> <td>0.2755</td> <td>50</td>	51	Burundi	0.2755	50
54 Armenia 0.2854 32 55 Pakistan 0.2934 94 56 India 0.30469 96 57 Uzbekistan 0.30474 * 58 Zambia 0.3050 85 59 Iraq 0.3175 93 60 Georgia 0.3382 33 61 Côte d'Ivoire 0.3402 58 62 Liberia 0.3442 87 63 Bangladesh 0.3524 90 64 Ethiopia 0.3536 89 65 Egypt 0.3578 82 66 Sierra Leone 0.3610 100 67 Togo 0.3612 78 68 Azerbaijan 0.3625 37 69 Afghanistan 0.3631 101 70 Burkina Faso 0.3692 63 71 Cameroon 0.3706 81 72 Niger 0.3928	52	Albania	0.2793	51
55 Pakistan 0.2934 94 56 India 0.30469 96 57 Uzbekistan 0.30474 * 58 Zambia 0.3050 85 59 Iraq 0.3175 93 60 Georgia 0.3382 33 61 Côte d'Ivoire 0.3402 58 62 Liberia 0.3442 87 63 Bangladesh 0.3524 90 64 Ethiopia 0.3536 89 65 Egypt 0.3578 82 66 Sierra Leone 0.3610 100 67 Togo 0.3612 78 68 Azerbaijan 0.3625 37 69 Afghanistan 0.3631 101 70 Burkina Faso 0.3692 63 71 Cameroon 0.3706 81 72 Niger 0.3722 67 73 Uganda 0.3836	53	Sri Lanka	0.2798	45
56 India 0.30469 96 57 Uzbekistan 0.30474 * 58 Zambia 0.3050 85 59 Iraq 0.3175 93 60 Georgia 0.3382 33 61 Côte d'Ivoire 0.3402 58 62 Liberia 0.3442 87 63 Bangladesh 0.3524 90 64 Ethiopia 0.3536 89 65 Egypt 0.3578 82 66 Sierra Leone 0.3610 100 67 Togo 0.3612 78 68 Azerbaijan 0.3625 37 69 Afghanistan 0.3631 101 70 Burkina Faso 0.3692 63 71 Cameroon 0.3706 81 72 Niger 0.3722 67 73 Uganda 0.3836 73 74 Swaziland 0.3928	54	Armenia	0.2854	32
57 Uzbekistan 0.30474 * 58 Zambia 0.3050 85 59 Iraq 0.3175 93 60 Georgia 0.3382 33 61 Côte d'Ivoire 0.3402 58 62 Liberia 0.3442 87 63 Bangladesh 0.3524 90 64 Ethiopia 0.3536 89 65 Egypt 0.3578 82 66 Sierra Leone 0.3610 100 67 Togo 0.3612 78 68 Azerbaijan 0.3625 37 69 Afghanistan 0.3631 101 70 Burkina Faso 0.3692 63 71 Cameroon 0.3706 81 72 Niger 0.3722 67 73 Uganda 0.3836 73 74 Swaziland 0.3915 62 75 Syrian Arab Republic <t< td=""><td>55</td><td>Pakistan</td><td>0.2934</td><td>94</td></t<>	55	Pakistan	0.2934	94
58 Zambia 0.3050 85 59 Iraq 0.3175 93 60 Georgia 0.3382 33 61 Côte d'Ivoire 0.3402 58 62 Liberia 0.3442 87 63 Bangladesh 0.3524 90 64 Ethiopia 0.3536 89 65 Egypt 0.3578 82 66 Sierra Leone 0.3610 100 67 Togo 0.3612 78 68 Azerbaijan 0.3625 37 69 Afghanistan 0.3631 101 70 Burkina Faso 0.3692 63 71 Cameroon 0.3706 81 72 Niger 0.3722 67 73 Uganda 0.3836 73 74 Swaziland 0.3915 62 75 Syrian Arab Republic 0.3928 59 76 Gambia 0.	56	India	0.30469	96
59 Iraq 0.3175 93 60 Georgia 0.3382 33 61 Côte d'Ivoire 0.3402 58 62 Liberia 0.3442 87 63 Bangladesh 0.3524 90 64 Ethiopia 0.3536 89 65 Egypt 0.3578 82 66 Sierra Leone 0.3610 100 67 Togo 0.3612 78 68 Azerbaijan 0.3625 37 69 Afghanistan 0.3631 101 70 Burkina Faso 0.3692 63 71 Cameroon 0.3706 81 72 Niger 0.3722 67 73 Uganda 0.3836 73 74 Swaziland 0.3915 62 75 Syrian Arab Republic 0.3928 59 76 Gambia 0.44289 84 79 Nigeria	57	Uzbekistan	0.30474	*
60 Georgia 0.3382 33 61 Côte d'Ivoire 0.3402 58 62 Liberia 0.3442 87 63 Bangladesh 0.3524 90 64 Ethiopia 0.3536 89 65 Egypt 0.3578 82 66 Sierra Leone 0.3610 100 67 Togo 0.3612 78 68 Azerbaijan 0.3625 37 69 Afghanistan 0.3631 101 70 Burkina Faso 0.3692 63 71 Cameroon 0.3706 81 72 Niger 0.3722 67 73 Uganda 0.3836 73 74 Swaziland 0.3915 62 75 Syrian Arab Republic 0.3928 59 76 Gambia 0.4289 84 79 Nigeria 0.4401 88 80 Chad 0	58	Zambia	0.3050	85
61 Côte d'Ivoire 0.3402 58 62 Liberia 0.3442 87 63 Bangladesh 0.3524 90 64 Ethiopia 0.3536 89 65 Egypt 0.3578 82 66 Sierra Leone 0.3610 100 67 Togo 0.3612 78 68 Azerbaijan 0.3625 37 69 Afghanistan 0.3631 101 70 Burkina Faso 0.3692 63 71 Cameroon 0.3706 81 72 Niger 0.3722 67 73 Uganda 0.3836 73 74 Swaziland 0.3915 62 75 Syrian Arab Republic 0.3928 59 76 Gambia 0.3947 69 77 Gabon 0.4289 84 79 Nigeria 0.4401 88 80 Chad 0.4	59	Iraq	0.3175	93
61 Côte d'Ivoire 0.3402 58 62 Liberia 0.3442 87 63 Bangladesh 0.3524 90 64 Ethiopia 0.3536 89 65 Egypt 0.3578 82 66 Sierra Leone 0.3610 100 67 Togo 0.3612 78 68 Azerbaijan 0.3625 37 69 Afghanistan 0.3631 101 70 Burkina Faso 0.3692 63 71 Cameroon 0.3706 81 72 Niger 0.3722 67 73 Uganda 0.3836 73 74 Swaziland 0.3915 62 75 Syrian Arab Republic 0.3928 59 76 Gambia 0.3947 69 77 Gabon 0.4289 84 79 Nigeria 0.4401 88 80 Chad 0.4	60	Georgia	0.3382	33
63 Bangladesh 0.3524 90 64 Ethiopia 0.3536 89 65 Egypt 0.3578 82 66 Sierra Leone 0.3610 100 67 Togo 0.3612 78 68 Azerbaijan 0.3625 37 69 Afghanistan 0.3631 101 70 Burkina Faso 0.3692 63 71 Cameroon 0.3706 81 72 Niger 0.3722 67 73 Uganda 0.3836 73 74 Swaziland 0.3915 62 75 Syrian Arab Republic 0.3928 59 76 Gambia 0.3947 69 77 Gabon 0.4289 84 78 Guinea 0.4401 88 79 Nigeria 0.4422 86 80 Chad 0.4567 74 82 Somalia 0.4992 <td>61</td> <td></td> <td>0.3402</td> <td>58</td>	61		0.3402	58
64 Ethiopia 0.3536 89 65 Egypt 0.3578 82 66 Sierra Leone 0.3610 100 67 Togo 0.3612 78 68 Azerbaijan 0.3625 37 69 Afghanistan 0.3631 101 70 Burkina Faso 0.3692 63 71 Cameroon 0.3706 81 72 Niger 0.3722 67 73 Uganda 0.3836 73 74 Swaziland 0.3915 62 75 Syrian Arab Republic 0.3928 59 76 Gambia 0.3947 69 77 Gabon 0.4289 84 79 Nigeria 0.4421 86 80 Chad 0.4530 97 81 Benin 0.4567 74 82 Somalia 0.4992 * 83 Yemen 0.5062	62	Liberia	0.3442	87
64 Ethiopia 0.3536 89 65 Egypt 0.3578 82 66 Sierra Leone 0.3610 100 67 Togo 0.3612 78 68 Azerbaijan 0.3625 37 69 Afghanistan 0.3631 101 70 Burkina Faso 0.3692 63 71 Cameroon 0.3706 81 72 Niger 0.3722 67 73 Uganda 0.3836 73 74 Swaziland 0.3915 62 75 Syrian Arab Republic 0.3928 59 76 Gambia 0.3947 69 77 Gabon 0.4289 84 79 Nigeria 0.4421 86 80 Chad 0.4530 97 81 Benin 0.4567 74 82 Somalia 0.4992 * 83 Yemen 0.5062	63	Bangladesh	0.3524	90
65 Egypt 0.3578 82 66 Sierra Leone 0.3610 100 67 Togo 0.3612 78 68 Azerbaijan 0.3625 37 69 Afghanistan 0.3631 101 70 Burkina Faso 0.3692 63 71 Cameroon 0.3706 81 72 Niger 0.3722 67 73 Uganda 0.3836 73 74 Swaziland 0.3915 62 75 Syrian Arab Republic 0.3928 59 76 Gambia 0.3947 69 77 Gabon 0.4289 84 78 Guinea 0.4401 88 79 Nigeria 0.4422 86 80 Chad 0.4530 97 81 Benin 0.4567 74 82 Somalia 0.4992 * 83 Yemen 0.5062		-		89
66 Sierra Leone 0.3610 100 67 Togo 0.3612 78 68 Azerbaijan 0.3625 37 69 Afghanistan 0.3631 101 70 Burkina Faso 0.3692 63 71 Cameroon 0.3706 81 72 Niger 0.3722 67 73 Uganda 0.3836 73 74 Swaziland 0.3915 62 75 Syrian Arab Republic 0.3928 59 76 Gambia 0.3947 69 77 Gabon 0.4289 84 79 Nigeria 0.4401 88 79 Nigeria 0.4422 86 80 Chad 0.4530 97 81 Benin 0.4567 74 82 Somalia 0.4992 * 83 Yemen 0.5062 98 84 Democratic Republic of the Congo	65	*		82
68 Azerbaijan 0.3625 37 69 Afghanistan 0.3631 101 70 Burkina Faso 0.3692 63 71 Cameroon 0.3706 81 72 Niger 0.3722 67 73 Uganda 0.3836 73 74 Swaziland 0.3915 62 75 Syrian Arab Republic 0.3928 59 76 Gambia 0.3947 69 77 Gabon 0.4289 84 78 Guinea 0.4401 88 79 Nigeria 0.4422 86 80 Chad 0.4530 97 81 Benin 0.4567 74 82 Somalia 0.4992 * 83 Yemen 0.5062 98 84 Democratic Republic of the Congo 0.5134 79 85 Sudan 0.5246 102	66		0.3610	100
68 Azerbaijan 0.3625 37 69 Afghanistan 0.3631 101 70 Burkina Faso 0.3692 63 71 Cameroon 0.3706 81 72 Niger 0.3722 67 73 Uganda 0.3836 73 74 Swaziland 0.3915 62 75 Syrian Arab Republic 0.3928 59 76 Gambia 0.3947 69 77 Gabon 0.4289 84 78 Guinea 0.4401 88 79 Nigeria 0.4422 86 80 Chad 0.4530 97 81 Benin 0.4567 74 82 Somalia 0.4992 * 83 Yemen 0.5062 98 84 Democratic Republic of the Congo 0.5134 79 85 Sudan 0.5246 102	67	Togo	0.3612	78
69 Afghanistan 0.3631 101 70 Burkina Faso 0.3692 63 71 Cameroon 0.3706 81 72 Niger 0.3722 67 73 Uganda 0.3836 73 74 Swaziland 0.3915 62 75 Syrian Arab Republic 0.3928 59 76 Gambia 0.3947 69 77 Gabon 0.4289 84 78 Guinea 0.4401 88 79 Nigeria 0.4422 86 80 Chad 0.4530 97 81 Benin 0.4567 74 82 Somalia 0.4992 * 83 Yemen 0.5062 98 84 Democratic Republic of the Congo 0.5134 79 85 Sudan 0.5246 102	68		0.3625	37
70 Burkina Faso 0.3692 63 71 Cameroon 0.3706 81 72 Niger 0.3722 67 73 Uganda 0.3836 73 74 Swaziland 0.3915 62 75 Syrian Arab Republic 0.3928 59 76 Gambia 0.3947 69 77 Gabon 0.4289 84 78 Guinea 0.4401 88 79 Nigeria 0.4422 86 80 Chad 0.4530 97 81 Benin 0.4567 74 82 Somalia 0.4992 * 83 Yemen 0.5062 98 84 Democratic Republic of the Congo 0.5134 79 85 Sudan 0.5246 102	69	-	0.3631	101
71 Cameroon 0.3706 81 72 Niger 0.3722 67 73 Uganda 0.3836 73 74 Swaziland 0.3915 62 75 Syrian Arab Republic 0.3928 59 76 Gambia 0.3947 69 77 Gabon 0.4289 84 78 Guinea 0.4401 88 79 Nigeria 0.4422 86 80 Chad 0.4530 97 81 Benin 0.4567 74 82 Somalia 0.4992 * 83 Yemen 0.5062 98 84 Democratic Republic of the Congo 0.5134 79 85 Sudan 0.5246 102			0.3692	
72 Niger 0.3722 67 73 Uganda 0.3836 73 74 Swaziland 0.3915 62 75 Syrian Arab Republic 0.3928 59 76 Gambia 0.3947 69 77 Gabon 0.4289 84 78 Guinea 0.4401 88 79 Nigeria 0.4422 86 80 Chad 0.4530 97 81 Benin 0.4567 74 82 Somalia 0.4992 * 83 Yemen 0.5062 98 84 Democratic Republic of the Congo 0.5134 79 85 Sudan 0.5246 102	71	Cameroon		81
73 Uganda 0.3836 73 74 Swaziland 0.3915 62 75 Syrian Arab Republic 0.3928 59 76 Gambia 0.3947 69 77 Gabon 0.4289 84 78 Guinea 0.4401 88 79 Nigeria 0.4422 86 80 Chad 0.4530 97 81 Benin 0.4567 74 82 Somalia 0.4992 * 83 Yemen 0.5062 98 84 Democratic Republic of the Congo 0.5134 79 85 Sudan 0.5246 102				
74 Swaziland 0.3915 62 75 Syrian Arab Republic 0.3928 59 76 Gambia 0.3947 69 77 Gabon 0.4289 84 78 Guinea 0.4401 88 79 Nigeria 0.4422 86 80 Chad 0.4530 97 81 Benin 0.4567 74 82 Somalia 0.4992 * 83 Yemen 0.5062 98 84 Democratic Republic of the Congo 0.5134 79 85 Sudan 0.5246 102		-		73
75 Syrian Arab Republic 0.3928 59 76 Gambia 0.3947 69 77 Gabon 0.4289 84 78 Guinea 0.4401 88 79 Nigeria 0.4422 86 80 Chad 0.4530 97 81 Benin 0.4567 74 82 Somalia 0.4992 * 83 Yemen 0.5062 98 84 Democratic Republic of the Congo 0.5134 79 85 Sudan 0.5246 102				62
76 Gambia 0.3947 69 77 Gabon 0.4289 84 78 Guinea 0.4401 88 79 Nigeria 0.4422 86 80 Chad 0.4530 97 81 Benin 0.4567 74 82 Somalia 0.4992 * 83 Yemen 0.5062 98 84 Democratic Republic of the Congo 0.5134 79 85 Sudan 0.5246 102		Syrian Arab Republic		
77 Gabon 0.4289 84 78 Guinea 0.4401 88 79 Nigeria 0.4422 86 80 Chad 0.4530 97 81 Benin 0.4567 74 82 Somalia 0.4992 * 83 Yemen 0.5062 98 84 Democratic Republic of the Congo 0.5134 79 85 Sudan 0.5246 102	76	-		69
78 Guinea 0.4401 88 79 Nigeria 0.4422 86 80 Chad 0.4530 97 81 Benin 0.4567 74 82 Somalia 0.4992 * 83 Yemen 0.5062 98 84 Democratic Republic of the Congo 0.5134 79 85 Sudan 0.5246 102	77	Gabon	0.4289	84
79 Nigeria 0.4422 86 80 Chad 0.4530 97 81 Benin 0.4567 74 82 Somalia 0.4992 * 83 Yemen 0.5062 98 84 Democratic Republic of the Congo 0.5134 79 85 Sudan 0.5246 102				
80 Chad 0.4530 97 81 Benin 0.4567 74 82 Somalia 0.4992 * 83 Yemen 0.5062 98 84 Democratic Republic of the Congo 0.5134 79 85 Sudan 0.5246 102	79			86
81 Benin 0.4567 74 82 Somalia 0.4992 * 83 Yemen 0.5062 98 84 Democratic Republic of the Congo 0.5134 79 85 Sudan 0.5246 102		-		
82 Somalia 0.4992 * 83 Yemen 0.5062 98 84 Democratic Republic of the Congo 0.5134 79 85 Sudan 0.5246 102				
83 Yemen 0.5062 98 84 Democratic Republic of the Congo 0.5134 79 85 Sudan 0.5246 102				*
84 Democratic Republic of the Congo 0.5134 79 85 Sudan 0.5246 102				98
		Democratic Republic		
86 Mali 0.6011 99	85	Sudan	0.5246	102
	86	Mali	0.6011	99



*Countries and economies included in this region:
Argentina; Bolivia; Brazil;
Colombia; Costa Rica;
Cuba; Dominican Republic;
Ecuador; El Salvador;
Guatemala; Haiti; Honduras;
Jamaica; Nicaragua;
Panama; Paraguay; Peru;
Trinidad and Tobago; Uruguay and Venezuela.

Latin America and the Caribbean has achieved several positive changes for women over the last few decades: the region has made significant improvements in terms of health and gender parity in education. There has been a sharp decline in maternal mortality rates due to increased investment in the health of girls and women in general.² In education, the gender gap has closed and even reverted in some regions, as girls generally outperform boys and are more likely than boys to be enrolled in secondary and tertiary education. However, gender gaps in education remain for some indigenous populations. Another important area of change has been an increase in female labour force participation. Despite women's labour force participation being as high as 53%, in some countries women are paid up to 40% less than men.3 In addition, women make up the majority of domestic workers and more needs to be done to ensure their basic employment rights. Another emerging challenge is the design of better policies to balance the demands of women's careers with their family responsibilities, especially since women tend to resort to informal employment and trade basic social and labour protections and better career prospects for the job flexibility that helps to balance such responsibilities. 4 Venezuela, the Dominican Republic, Ecuador and Bolivia have recognised the unpaid work done by women in their constitutions.5 The region has also made great strides in women's participation in formal politics:6 six countries have achieved the 30% critical mass target for women's representation in parliament and there are currently four women serving as elected heads of state or government. All countries in the region have ratified the Convention on the Elimination of All Forms of Discrimination against Women (CEDAW). Still, inequalities remain as women's representation in parliaments is uneven across the continent.

Argentina

DISCRIMINATORY SOCIAL INSTITUTIONS IN THE REGION

Latin America and the Caribbean is the highest performing region in the 2012 SIGI rankings. Among the top 10 countries in the overall ranking, eight are from the region, and three are at the top of the overall 2012 SIGI rankings: Argentina, Costa Rica and Paraguay. The top performing country in the region is Argentina, while the country with the lowest SIGI ranking in the region is Nicaragua. Latin America and the Caribbean is the top-ranking region for the Restricted Physical Integrity, Restricted Resources and Entitlements and Restricted Civil Liberties sub-index, while also showing a strong performance for Son Bias and Discriminatory Family Code.

Early marriage is declining across the region, although in some countries such as the Dominican Republic, Nicaragua and Guatemala, over one in four girls aged 15-19 are married. Laws generally provide women equal rights with respect to parental authority and inheritance. The region has made significant progress in the area of violence against women although some obstacles remain. Venezuela has enacted a law prohibiting rape, spousal rape, domestic violence and sexual harassment. In both Costa Rica and Guatemala, femicide and sexual violence are recognised as crimes. Argentina and Mexico have adopted comprehensive laws to prevent, punish and eradicate violence. Still, despite solid progress, there is a need for greater enforcement particularly to address the serious problem of femicide in the region, and the targeting of interventions to reach minority groups such as indigenous women. Furthermore, some countries still need to strengthen laws, for example Bolivia, where a rape perpetrator can escape prosecution by marrying the victim.

Sex-ratio data does not indicate that missing women is a concern in the region and there does not appear to be a fertility preference for boys, based on the share of males as the last child. Laws in the region grant women equal access to land, property and credit although in practice discriminatory social norms continue to restrict women's access to productive resources. Latin America and the Caribbean has made great progress in improving women's political participation: the region has the highest share of women in parliament among developing countries, a figure that jumped from 12% in 1997 to 20% in 2011, and there are 12 countries in the region that have election law quotas for national parliaments.

PROMISING INITIATIVES TO ADDRESS DISCRIMINATORY SOCIAL INSTITUTIONS

- In 2006, Argentina set up an observatory on discrimination in radio and television to raise the alert on discrimination and gender violence in radio and television media. This national body helps in detecting cases of gender discrimination and imposing the necessary sanctions.
- Owing to awareness-raising efforts on violence against women and higher reporting levels, Brazil currently counts more than 400 women's police stations. These police stations have been granted a leading role in initiating legal proceedings in cases of violence against women (including providing immediate assistance to survivors, and securing protective measures), especially since the passing of the Maria da Penha Law on domestic violence in 2006. Women's police stations now exist in 13 countries across the region.
- In 2007, Venezuela enacted a law prohibiting rape, spousal rape, domestic violence and sexual harassment which not only includes punishment and prosecution, but also requires that the authorities implement a programme to raise awareness and change attitudes. Following the law, Special Courts for Violence against women were created, which led to a steep increase in recorded complaints of violence against women in the country.
- In Honduras, the Land Access Pilot Project (Proyecto Acceso a la Tierra [PACTA]) integrated a gender approach in the three-year implementation plan for the expanded pilot (2005-2007) which as a result helped women to own land: in 2005, 20% of the participating women were direct members who had acquired land and received technical assistance and training.
- The Sexto Sentido television programme in Nicaragua aimed to shift attitudes towards gender-based violence amongst young people. A longitudinal study of more than 4 000 young people found significant improvements in attitudes toward violence and gender equity among those who watched the show regularly.

TOP PERFORMING COUNTRY IN THE REGION





*Countries and economies included in this region:
Cambodia; China; Chinese
Taipei; Fiji; Hong Kong
Special Administrative
Region of China; Indonesia;
Democratic People's
Republic of Korea; Lao
People's Democratic
Republic; Malaysia;
Mongolia; Myanmar;
Papua New Guinea;
Philippines; Singapore;
Thailand; Timor-Leste and
Viet Nam.

Women's life expectancy in the East Asia and Pacific region has increased over the years and the region has made particularly good progress in girls' education. The region has nearly closed enrolment gaps between girls and boys in primary, secondary and tertiary education and in some countries girls even outperform boys in education. Compared to the other regions, the East Asia Pacific region ranks highest in political empowerment and lowest in health; it ranks fourth in education and fifth in economic participation.7 Most countries in the region have ratified the Convention on the Elimination of All Forms of Discrimination against Women (CEDAW). The female labour participation rate in the region is 64% and the region also increased its education scores in the ranking.8 The gap in labour force participation is not only narrowing, but more and more migrant women are making substantial contributions to remittances and the well-being of their families. Some of the countries are also making progress in women's political participation.9 Despite this, women represent the majority of rural subsistence farmers and a large number of them work in the informal sector, which leaves them with no job security or social protection. 10 Gender disparities remain in access to economic opportunity and in voice in society¹¹, as the share of women in parliament was only 11% in 2011 - a slight increase from the 8% figure in 1997 – and only three countries have quotas for national parliaments. 12



DISCRIMINATORY SOCIAL INSTITUTIONS IN THE REGION

East Asia and the Pacific is the second highest-ranking region in the overall 2012 SIGI ranking following Latin America and the Caribbean. The highest-ranked country in the region is the Philippines (12 out of 86), followed closely by Cambodia (13 out of 86). The lowest ranking country is Laos ranked at 49 out of 86. East Asia and the Pacific shows a strong performance in the Discriminatory Family Code, Restricted Physical Integrity and Restricted Resources and Entitlements sub-indices. The region's weakest areas are the Son Bias and Restricted Civil Liberties sub-indices.

With the exception of Laos and Papua New Guinea, early marriage in the region is declining. Most countries provide women and men equal rights in exercising parental authority. The regional picture on inheritance rights is mixed, with countries such as Indonesia, Laos and Myanmar discriminating against women in this area. There were some improvements in responses to violence against women, for example in Fiji, the Crimes Decree of 2009 criminalised rape, the 2009 Domestic Violence Decree considers spousal rape a criminal offence and sexual harassment is also prohibited. However, spousal rape is still not criminalised in some countries and the implementation of laws remains a concern. Attitudes accepting domestic violence are prevalent in some countries in the region: 86% and 81% of women in Timor-Leste and Laos respectively agree that domestic violence is justified in some circumstances.

Son Bias is a particular issue of concern in the region although there has been improvement since 2009. Sex-ratio data indicates that missing women is a persistent problem, particularly in China and Papua New Guinea. Data on the share of males as the last child also indicates that son bias is strong in some parts of the region, including China, Viet Nam and Laos.


Women's political representation is low in the region: in Fiji, there are no national bodies of legislature to which women can be elected; in China, as of December 2009, women held 21% of the more than 2000 seats in the National Congress; in Viet Nam, as of November 2011, women held 122 of 500 seats in national parliament, which fails to meet the 30% target set out in their 2010 national strategy. The trend is similar across all countries in the region. No country in the region has quotas at both national and sub-national levels.

PROMISING INITIATIVES TO ADDRESS DISCRIMINATORY SOCIAL INSTITUTIONS

- The Government of Singapore has been working through the Association of Devoted and Active Family Men and the Centre for Fathering, while in Hong Kong, China the Education Bureau is embarking on an "equal opportunities for all subjects" initiative, rejecting the practice of streaming girl and boy students to different subjects, which reinforces gender stereotyping at an early age.
- In Cambodia's 2007 local and 2008 national elections, a civil society group called the Committee to Promote Women in Politics trained women politicians, convinced political party leaders to support women's leadership and conducted campaigns to educate voters on women's leadership potential. In three of the provinces targeted by the group, the number of female commune councillors successfully contesting the election at least doubled if not tripled.
- The "Care for Girls" programme in China between 2003 and 2005 aimed to reduce the imbalanced sex-ratio by public awareness campaigns, supporting girl-only families and strengthening data systems. The programme contributed to a reduction in the sex-ratio at birth from 133.8 in 2003 to 199.6 in 2005.
- ◆ The Partners for Prevention "Engaging Young Men through Social Media for the Prevention of Violence against Women" project aims to shift norms that accept violence against women by using multiple forms of social media and discussion forums to inspire young men to share information and take action. The programme is currently being developed for China and Indonesia.

TOP PERFORMING COUNTRY IN THE REGION





*Countries and economies included in this region:
Albania; Armenia;
Azerbaijan; Belarus; Bosnia and Herzegovina; Croatia; Georgia; Kazakhstan; Kyrgyzstan; Former Yugoslav Republic of Macedonia; Republic of Moldova; Russian Federation; Serbia; Tajikistan; Turkmenistan; Ukraine and Uzbekistan.

Despite strong performance in gender equality in education, there remain some areas where gender gaps persist in the Europe and Central Asia region. There is no significant gender gap in primary and secondary school enrolment.¹³ In the countries of Caucasus and Central Asia, especially in Azerbaijan, Kyrgyzstan, Turkmenistan and Uzbekistan, gender disparities in education remain high in rural areas.¹⁴ In the lower income countries of Central Asia, the secondary gross enrolment rate among girls is significantly higher than in other low-income developing countries. The labour force participation rate among women is above the global average but low relative to men (with the exception of Belarus where it is equal to men). From 1999 to 2008, women's employment increased by 11%. The highest growth rate of female employment was observed in the poorest countries in the region - Tajikistan and Uzbekistan.¹⁵ Many women are engaged in the informal economy including unpaid home-based production of goods and services. ¹⁶ There has been progress in the area of reproductive health and infant mortality, particularly in Central Asia. The proportion of births attended by skilled health personnel has increased in Armenia, Georgia, Tajikistan and Turkmenistan. 17 The lowest proportion of women using modern contraception methods is in Azerbaijan, Armenia and Georgia. 18 ECA is a region of growing concern in relation to HIV/AIDS, with several countries reporting a higher HIV incidence among men than women. 19



DISCRIMINATORY SOCIAL INSTITUTIONS IN THE REGION

Europe and Central Asia is the third highest performing region following Latin America and the Caribbean and East Asia and the Pacific. In the 2009 SIGI, Europe and Central Asia was the top performing region. In the 2012 edition, the highest ranking country in the region is the Former Yugoslav Republic (FYR) of Macedonia, ranked fifth out of 86. The country with the lowest SIGI ranking is Azerbaijan ranked at 68 out of 86. The region ranks above all other regions for the Discriminatory Family Code sub-index and also shows a strong performance in the Restricted Physical Integrity and Restricted Resources and Entitlements sub-indices. The region's weakest performance is in the Son Bias and Restricted Civil Liberties sub-indices.

In some countries, early marriage remains a concern with a highest prevalence in Bosnia and Herzegovina (17%), Georgia (14%), and Tajikistan (14%). In order to improve women's rights in the family, some countries have revised their Family and Criminal Codes. For example, in 2011 the parliament of Azerbaijan passed an amendment to the Family Code which increased the minimum age of marriage to 18 for both women and men. Violence against women persists in the region but there is growing awareness of this problem, especially in relation to trafficking and domestic violence. Many countries have strengthened legislation and have established national plans to eliminate violence against women, although many countries are yet to criminalise spousal rape.

Son Bias is a growing concern in the region and the region shows change in this sub-index between the 2009 and 2012 editions of the SIGI. Sex-ratio data indicates that missing women is a problem in Georgia, Azerbaijan, Albania and Armenia. Data on the share of males as the last child also indicates a widespread prevalence of son bias across the region. Despite legal provisions granting women equal rights in access to land and property, a lack of awareness of rights or discriminatory attitudes mean that these rights are often not realised. Women's political participation has been slowly rising over the last few years but has not yet achieved the critical mass target of 30%.

PROMISING INITIATIVES TO ADDRESS DISCRIMINATORY SOCIAL INSTITUTIONS

- Tajikistan established 16 District Task Forces (DTFs) to provide legal advice on land rights. From 2003 to 2008, staff provided legal advice to approximately 14 000 rural women and men. The proportion of farms registered to women rose from 2% in 2002 to 14% in 2008.
- In Kyrgyzstan, the political quota system and the new Election Code were adopted in 2007. Quotas in line with long-term involvement of civil society organisations helped to increase the number of women in the parliament from 0% in 2005 to 23.3% in 2010. This is the highest percentage of women in parliament in Central Asia.
- In Uzbekistan, the Social Initiatives Support Fund implemented a microcredit project targeted to female farmers. Apart from being granted loans, women were trained in bookkeeping, management and business planning. This helped women to develop their businesses, raise economic performance, exchange experience and improve their professional skills.
- In 2010, Azerbaijan adopted the Law on Prevention of Domestic Violence which defines domestic violence broadly, provides for court orders and legal assistance and also sets out measures to prevent domestic violence. A key challenge now is the implementation of the law and awareness-raising amongst service providers and the public.

TOP PERFORMING COUNTRY IN THE REGION





*Countries and economies included in this region: Afghanistan; Bangladesh; Bhutan; India; Nepal; Pakistan and Sri Lanka. In recent years, countries in South Asia have made substantial progress towards gender equality, yet gender disparities remain on key social and economic indicators. The UNDP reports that the region suffers a 60.1% loss in human development due to gender inequality, which represents the second highest percentage of all regions. South Asia's rankings for many gender gap indicators -health, adult literacy, economic participation- are often close to or lower than those in sub-Saharan Africa. With respect to education, in 2012 UNESCO reported that only Sri Lanka and Bangladesh have reached gender parity in primary school education. Females have made significant progress in recent decades in increasing secondary school enrolments, however most countries have not reached gender parity.²⁰ Despite increasing educational attainment, women's economic opportunities are limited. In 2010, the female labour force participation rate was 36%, amongst the lowest in the world. Women are more likely to be concentrated in vulnerable employment, with contributing family workers making up 46% of female employment. Agriculture makes up 55% of female employment.²¹ More women die in childbirth in South Asia —500 for every 100 000 live births - than in any other part of the world except for sub-Saharan Africa. HIV/AIDS in South Asia is a gendered epidemic, with 60% of over one million HIV-positive youths aged 15-24 being women. The ongoing effects of conflict and insecurity in some parts of the region have also shaped women's economic and social outcomes. However post-conflict settings have also opened opportunities to introduce gender equality reforms. For instance, women in Nepal gained 33% of the seats in the 2008 Constituent Assembly elections, an unprecedented achievement for Nepal and South Asia at large. Every country in the region has ratified the Convention on the Elimination of All Forms of Discrimination Against Women.

Nepal

DISCRIMINATORY SOCIAL INSTITUTIONS IN THE REGION

South Asia is the third lowest ranking region in the SIGI 2012, performing better than Sub-Saharan Africa and the Middle East and North Africa. Nepal is the highest-ranking country (at 36 out of 86) and Afghanistan is the lowest-ranking country (at 69 out of 86). South Asia is the region with the poorest performance in the Son Bias sub-index. The region also performs poorly in the Discriminatory Family Code sub-index.

Early marriage is prevalent in the region, with 48% of 15-19 year old girls in Bangladesh and 32% of 15-19 year old girls Nepal being married. Only Bhutan and Nepal have an equal minimum age of marriage for women and men; only Nepal, India and Bhutan grant women and men equal parental authority and only Nepal has no legal discrimination against women with respect to inheritance. Dual legal systems or religious legal systems often limit women's status, particularly in the sphere of the family and inheritance rights. Land rights and access to productive resources is a significant problem, despite some countries having laws providing equal rights to women. However, this is not the case across the board. In Bhutan, 60% of rural women hold land registration titles. Discrimination in property rights is also linked to HIV. On the death of the husband, the woman is often blamed and, in the worst instances, deprived of rights to land and housing.

There has been significant progress with countries introducing laws to address violence against women. However enforcement and implementation remain a problem. In Afghanistan, for example, it is reported that women are often victimised and even criminalised for making a report of domestic violence or rape to authorities. Some specific forms of gender-based violence are prevalent in the region such as acid attacks, downy related violence and honour killings. Attitudes that normalise violence against women are widespread, providing an indication of strong social norms: on average, 45% of women in the region agree that domestic violence is acceptable under certain circumstances. Reproductive autonomy is limited for women in some countries – over one in five women in Afghanistan, Nepal and Pakistan reports an unmet need for family planning.

The problem of son bias is particularly serious and widespread in South Asia. Based on an analysis of sex-ratio data, missing women appears to be a problem in every country in the region except for Sri Lanka. The 2011 census for India found a worrying trend in child sex-ratios with only 914 females for 1 000 males, a drop from 927 in 2001. After adjusting for excess mortality rates in girls, it is estimated the number of selective abortions of girls rose from 0-2.0 million in the 1980s, to 1.2-4.1 million in the 1990s and to 3.1-6.0 million in the 2000s. Examining the share of males as the last children born as an indicator of fertility preferences also shows significant evidence of Son Bias in the region. The region has however made impressive progress in the introduction of political quotas: Afghanistan, Bangladesh, Nepal and Pakistan have introduced quotas at both national and sub-national levels.

TOP PERFORMING COUNTRY IN THE REGION

In the 2012 SIGI rankings, Nepal is the top-ranking country in the region, at 36 out of 86. The country has made particular efforts to remove legal discrimination against women and improve women's political participation. Recent amendments to the chapter on marriage in the Country Code have raised the age of marriage to 20 for both sexes. Between 1996 and 2006, the median age of a woman at marriage rose from 16.4 to 17.2. The law provides equal parental authority to women and men and recent reforms removed all legal discrimination against women with respect to inheritance rights and land ownership. The law prohibits spousal rape in Nepal and in 2009, the country passed its first law against domestic violence, the Domestic Violence and Punishment Act. Another area where the government has noticeably improved the situation for women is in the realm of their participation in the political process. The interim constitution of 2007 mandated that women must comprise 33% of the candidates for the Constituent Assembly. As a result of these new procedures, the number of women represented has skyrocketed from 6% of the total in 2005 to 33.1% at present. There is however, room for improvement. Sex-ratio data and the share of males as the last child indicate that Son Bias is prevalent in Nepal. Furthermore, despite laws providing women equal access to land, women account for only 6% of total landowners and hold a combined share of only 4% of arable land.

PROMISING INITIATIVES TO ADDRESS DISCRIMINATORY SOCIAL INSTITUTIONS

- Through the passage of the Eleventh Amendment of the Country Code Bill in 2002, Nepal secured the legal recognition of women's property rights. The statute is broad in its scope, overturning a series of discriminatory laws. It is backed by sanctions for non-compliance. A tax exemption has been introduced to incentivise families to share property with their wives, daughters and sisters.
- The April Beti April Deti Apri
- In 2006, the Indian government passed a new law that defined domestic violence more broadly to cover physical, sexual, and emotional abuse as well as harassment in the form of dowry demands, and which criminalises spousal rape. This law recognises a woman's right to a home without violence. She cannot be evicted from her home and if evicted can seek immediate relief, seek a protection order and support. An initial evaluation found that the number of cases being filed across the country has increased, indicating growing awareness of the law.
- The 2002 Acid Attacks Crime Repression Act and Acid Control Act in Bangladesh aims to stop the practice of disfiguring women by throwing acid on them. In 2011, the parliament of Pakistan passed the Acid Control and Acid Prevention Act, also aiming to target acid attacks.
- ActionAid and HungerFree Women in India built on a previous campaign led by the Andhra Pradesh Dalit Samakhya (APDS) association, which in 2007 mobilised Dalit women in five districts of Andhra Pradesh to claim their land rights. Since then to spring 2009, 7 000 acres of land have been granted to 5 000 women and some results have also been recorded in Tamil Nadu and Bihar.





*Countries and economies included in this region:
Algeria; Bahrain; Egypt;
Iran, Islamic Republic of; Iraq; Jordan; Kuwait;
Lebanon; Libya; Morocco;
Oman; Palestinian Authority;
Saudi Arabia; Syrian Arab
Republic; Tunisia; United
Arab Emirates and Yemen.

There have been positive changes towards gender equality in the Middle East and North Africa region in recent decades, particularly in the area of education. These advances, however, have not broadly translated to social and economic empowerment for women in the region. The UNDP estimates that the region suffers a 56.3% loss in human development due to gender inequality – positioning the region slightly above Sub-Saharan Africa and South Asia. Impressive progress has been made in closing the gender gap in primary and secondary school education, and in some countries such as Tunisia and Jordan girls now outnumber boys in secondary school and tertiary education. However, a particularly stark gender gap in education persists in Yemen.²² In 2009, only 21.6% of women of working age in the Middle East and 23.1% of women in North Africa were employed although these figures represent a gradual rise in recent decades. Women are more likely to be in vulnerable forms of employment, with 40.4 % of employed women in North Africa and 20.8% of employed women in the Middle East working as contributing (unpaid) family workers. Only 2.9% of employed women in North Africa are categorised as employers, compared to 13.4% of men.²³ With respect to gender equality in the public sphere, it is not yet clear what the uprisings taking place since early 2011 known as the "Arab Spring" will mean for women's voice in decision making and gender equality overall, but women have played a visible role in the protests. An increasing number of countries are introducing quotas for women's political participation at national and sub-national levels. Every country in the region, except for Iran, has ratified the Convention on the Elimination of All Forms of Discrimination Against Women.

Morocco

DISCRIMINATORY SOCIAL INSTITUTIONS IN THE REGION

The Middle East and North Africa is the second lowest ranking region for SIGI 2012, ranked above Sub-Saharan Africa. Morocco is the highest ranked country in the region at 17 (out of 86), followed by Tunisia at 22. Yemen is the lowest ranked countries at 83 out of 86. The Middle East and North Africa is the lowest ranked region for the Restricted Civil Liberties sub-index and also performs poorly on the Discriminatory Family Code, Restricted Civil Liberties and Son Bias sub-indices.

In many countries in the region, women's rights within the family are restricted due to the application of religious law. This includes rights in relation to consent to marriage, choice of marriage partner (women cannot marry outside the faith), equality within marriage (with the husband named head of household), inheritance rights, rights to divorce and custody rights in the event of divorce. Exceptions include Tunisia, Algeria and Morocco, where reforms to Family Codes have provided equal rights for women in the family. While several countries still provide that women are unable to give their nationality to foreign husbands or children from these unions, there are a growing number of countries introducing reforms in this area, for example, Iraq, Yemen and Egypt. Early marriage appears to be declining in the region, for example in Yemen, the percentage of girls aged 15-19 who are married decreased from 27% to 17% between the 2009 and 2012 according to the SIGI. Women's rights to land ownership and credit are protected by law in every country, but in reality, women face pressure to cede management of land, property and other assets to their husbands or male relatives owing to persistent social norms.

Domestic and sexual violence are thought to be widespread, but both remain taboo issues. Attitudes that normalise violence against women are common: in Iraq, Algeria and Morocco over 50% of women agree that domestic violence is justified in certain circumstances. Women are often reluctant to report abuse for fear of bringing shame on themselves and their families. In the case of sexual violence, there is also the fear of facing prosecution themselves under laws criminalising sex outside marriage in some countries. Only Iraq, Jordan, Kuwait and Tunisia have some form of specific legislation in place protecting women from domestic violence. Analysis of sex-ratio data indicates that missing women is a concern in the region. However there has been improvement in this area between the 2009 and 2012 editions of the SIGI. Data on the share of males as the last child indicates that son bias in fertility preferences is also prevalent in some countries.

Women's freedom of access to public space is restricted in a number of countries, although these restrictions are gradually being removed. In Yemen for example, women cannot leave the house without permission of her husband or male guardian and a woman is unable to obtain a personal identity card or passport without the consent of her guardian. There have been positive developments with respect to women's political participation – Morocco and Jordan now have quotas for women's political participation at both national and sub-national levels. One notable development is in Saudi Arabia where, as of 2011, women were granted the right to participate and vote in local elections.


PROMISING INITIATIVES TO ADDRESS DISCRIMINATORY SOCIAL INSTITUTIONS

- ◆ The 'Safe Age of Marriage' programme in Yemen funded by USAID sought to raise awareness of the social and health consequences of early marriage at the community level in two districts. The programme concentrated on building community support for keeping girls in school as an alternative to early marriage and on securing support from religious leaders. The programme included working with girls aged 9 to 15, who developed and performed school plays and produced school magazines to raise awareness of the risks associated with early marriage, and awarding prizes to "model families" who delayed their daughters' marriages and supported them to complete their secondary education.
- ◆ The Status of Women in the Middle East and North Africa (SWMENA) Project, run by the International Foundation for Electoral Systems (IFES) and The Institute for Women's Policy Research (IWPR), sought to gather information about men's attitudes towards women's role and status in society. In Lebanon, surveys were conducted on attitudes towards women's control of (and right to control of) financial assets, women's economic and educational status, choice of marriage partner, political participation and policies to improve women's status in relation to marriage, citizenship and political participation.
- ♦ A "Future Judges Programme" in Jordan planned to have a quota of at least 15% for female participants when it was launched in 2007. The percentage of women within the judiciary, which stood at 6.4% in 2008, is expected to more than triple in the next two years.
- ♠ In Jordan, the 2010 amendment of the Personal Status Law limited the corporal punishment of wives, recognised psychological as well as physical abuse, and restricted "acceptable" sanctions to levels that do not inflict physical or psychological damage that would constitute a crime under the Penal Code. A Domestic Violence Protection Act was promulgated in 2008 that makes provisions for penalties in case protection orders are not respected. The number of women registering complaints with the Family Protection Unit has risen from 300 in 1998 to 5 811 in 2009 and to 8 200 in 2010.

TOP PERFORMING COUNTRY IN THE REGION

Family Code. The reforms provide women as men to own and administer land and of movement is guaranteed under the for women's political representation at gender-based violence. This is particularly critical given the level of acceptance of





*Countries and economies included in this region: Angola; Benin; Botswana; Burkina Faso; Burundi; Cameroon; Central African Republic; Chad; Congo, Republic of, Congo, The Democratic Republic of the: Côte d'Ivoire; Equatorial Guinea: Eritrea: Ethiopia: Gabon; Gambia; Ghana; Guinea; Guinea-Bissau; Kenya; Lesotho; Liberia; Madagascar; Malawi; Niger; Nigeria; Rwanda; Senegal; Sierra Leone; Somalia; South Africa; Sudan; Swaziland; Tanzania, United Republic of; Togo; Uganda; Zambia and 7imbabwe

Gender inequality is a major challenge confronting Sub-Saharan African (SSA) countries, with the UNDP reporting based on the Gender Inequality Index that the region averages a 61% loss in human development due to gender inequality, representing the largest loss for any region. However, recent decades have seen some important progress towards gender equality. Many countries in the region have reached gender parity in primary school enrolments - in Mauritania, Senegal and Malawi, more girls than boys are enrolled in primary school. However, stark gaps for primary school education remain for some countries, particularly in Somalia, Chad and Central African Republic.²⁴ Gender inequality in secondary school enrolment and completion remains a problem across the region. Compared to other regions such as South Asia or Northern Africa, SSA has a relatively higher rate of female labour force participation at 62%. However, vulnerable forms of employment such as ownaccount work and unpaid family work are prevalent in the region, especially amongst women. Agricultural labour, often characterised by poor conditions and vulnerability, makes up 60% of female employment.²⁵ Women's economic status in the region has also been affected by the global challenges of food security, climate variability and financial crises.²⁶ Further, women's income generating opportunities are limited by the greater burden of unpaid caring and domestic work which is exacerbated by the lack of basic infrastructure and transport. Women's health outcomes are a major concern in the region: it is estimated that 1 in 22 women has a lifetime risk of maternal death and women make up the majority of adults living with HIV.27 The ongoing impact of conflict and insecurity is a significant issue facing women in some parts of the region. In countries affected by conflict, many women have suffered displacement, extremely high levels of sexual violence and poverty. One area where the region has made remarkable progress is in women's political participation. Eight countries in SSA have exceeded the 30% critical mass mark for women's representation in politics, and in Rwanda, 51% of parliamentarians are women - the highest in the world. Every country in the region, except for Somalia and Sudan, has ratified the Convention on the Elimination of All Forms of Discrimination Against Women.

DISCRIMINATORY SOCIAL INSTITUTIONS IN THE REGION

Sub-Saharan Africa (SSA) shows the poorest performance in the overall SIGI 2012 rankings. Nine out of 10 bottom-ranking countries are in SSA, with Somalia, the Democratic Republic of Congo, Sudan and Mali being ranked 83, 85 and 86 out of 86 respectively. Exceptionally, South Africa is ranked at 4 in the top 10. Namibia and Rwanda also show a stronger performance compared to the rest of the region, being ranked at 21 and 28 respectively. SSA shows the poorest performance across most sub-indices of the region – Restricted Resources and Entitlements, Discriminatory Family Code and Physical Integrity.

Discrimination in the family and in accessing resources often stems from dual or tri-partite legal systems, where customary or religious laws often discriminate against women. Even where civil laws have been introduced to provide equal rights to inheritance and ownership, these are not necessarily implemented or respected at a local level due to persistent social norms and discriminatory attitudes. Women's access to productive resources is a serious challenge in the region, particularly given the significant share of women working in agriculture. Early marriage is a significant problem in some parts of the region – in Niger and Mali, 61% and 50% respectively of girls aged 15-19 are married. In some countries, such as Mali or Chad, the law provides that the father is the head of the household and bears sole parental authority.

Despite progress across the region in introducing laws to address violence against women, rape within marriage is not criminalised for over half the countries in the region and 12 countries have no laws addressing domestic violence. Attitudes that normalise domestic violence are widespread in many countries – over 75% of women in Guinea, Ethiopia, Somali, Congo, the Democratic Republic of the Congo and Mali agree that domestic violence is justified in some circumstances. Although female genital mutilation (FGM) remains prevalent for many countries in the region (Somalia has the highest prevalence at 98%), some countries have shown significant improvements including Kenya, Benin, Togo, Ghana and Malawi. Countries are starting to introduce laws to prohibit FGM with Eritrea introducing a law in 2007, Kenya introducing a law in 2001 and Uganda passing a law in 2009. Women's reproductive autonomy is limited across the region with on average around one in five women reporting an unmet need for family planning. One area where the region has made impressive progress is in ensuring women's political participation: 17 countries have quotas for women's political participation at national and/or sub-national levels.

PROMISING INITIATIVES TO ADDRESS DISCRIMINATORY SOCIAL INSTITUTIONS

- In 2010, Kenyan citizens voted for major reforms to the constitution to grant women equal rights in the family, marriage and property rights. The parliament is now considering draft laws to implement the new provisions of the 2010 constitution.
- In 2009, Rwanda introduced the Law on the Prevention, Protection, and Punishment of Any Gender-Based Violence, the country's first comprehensive legislation on domestic violence. This bill addresses spousal violence, spousal rape, sexual harassment and sexual abuse of children in its definition of gender-based violence, and lists the occurrence of such violence as grounds for divorce. This has been accompanied by awareness-raising activities including sensitivity training for police.
- The age of consent for marriage has been increased in Botswana, Mozambique and Madagascar to 18 for men and women. The Zomba Cash Transfer Programme in Malawi found that cash transfers were effective in delaying marriage and childbearing – by 44% and 27%, respectively, after two years.
- Many countries have introduced campaigns and laws to eradicate female genital mutilation. One successful village-level campaign in Senegal run by the Tostan organisation has encouraged whole villages to commit to abandoning the practice (as of 2005, almost 1 700 out of 5 000 communities had formally abandoned the practice).
- ♠ In Ethiopia, land administration committees are required to have at least one female member and the land certificates include maps and a placeholder for pictures of both the husband and wife. Studies have found the intervention has improved women's social and economic status. When participants were asked about improvement of land certification for women, 85% said that certification was likely to create incentives for women to rent out their land. In addition, land certification also increases the propensity to invest in areas that indirectly benefit female participants such as soil and water conservation measures, which increased by around 30%.
- ◆ The IMAGE (Intervention with Micro-finance for Aids and Gender Equity) programme in South Africa provides micro-finance plus participatory training on gender, violence and HIV to poor rural women. Initial evaluation shows a 55% reduction in domestic violence. Now, a sustainable delivery model to scale-up the IMAGE programme is being developed to reach 15 000 of the poorest households within communities surrounding a large-scale mining site in rural South Africa.

South Africa

TOP PERFORMING COUNTRY IN THE REGION



How can the SIGI be used?

The rankings and country data of the SIGI are available on www.genderindex.org and also through the OECD Statistics portal as the Gender, Institutions and Development Database. There are several ways in which the 2012 SIGI and its data can be used to better understand discrimination against women and its implications.

Build your own Social Institutions and Gender Index (www.my.genderindex.org)

The www.my.genderindex.org site allows you to change the sub-indices that are included in the SIGI and change the weightings. The rankings and presentation of the findings on a map are updated automatically and the results can be filtered by region.

Gender, Institutions and Development Database

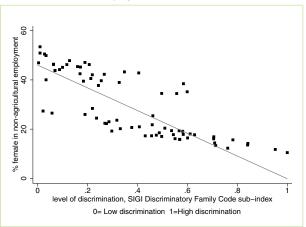
The Gender, Institutions and Development Database, available on the OECD Statistics portal, contains all the data relating to the SIGI, its sub-indices and variables for the 2009 and 2012 editions. Researchers and policy makers can download data in multiple formats to undertake analysis and comparisons related to discriminatory social institutions for over 100 countries.

Applying the SIGI data to understand gender and development outcomes

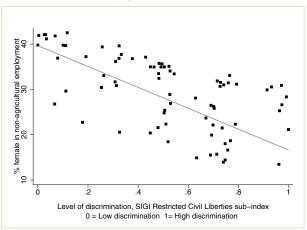
Applying the SIGI can illuminate the relationship between discriminatory social institutions and development outcomes, particularly those related to gender equality. Understanding the connections between discrimination against women and development is critical for the design of effective policies and the allocation of donor resources that target the drivers of gender inequality. Too often, policies and programmes fail to tackle the deeply embedded social norms and practices that continue to undermine progress towards gender equality. Here, we share a few examples of how discriminatory social institutions relate to women's employment outcomes, educational attainment, health outcomes and the environment.

DISCRIMINATORY SOCIAL INSTITUTIONS AND WOMEN'S EMPLOYMENT

Discrimination in the family and women's employment outcomes



Women's access to the public sphere and employment outcomes



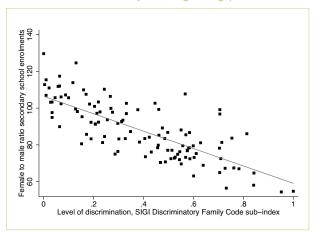
Source: 2012 Gender Institutions and Development database (OECD) and World Development Indicators (World Bank, 2011)

One of the indicators for Millennium Development Goal (MDG) 3 on Gender Equality and Women's Empowerment is the share of women in non-agricultural employment. In many developing countries, particularly in Sub-Saharan Africa and South Asia, women are concentrated in agricultural employment, often working in vulnerable positions such as unpaid family workers. Improving women's participation in non-agricultural employment is important for improving their own social and economic status and the health and welfare of their families. Discriminatory social institutions often reflect social norms that reinforce stereotypes of women as inferior, less able or less deserving of quality jobs. Discriminatory social institutions which undermine women's position in the family may mean that women are less able to negotiate paid work with caring responsibilities or have little power in determining household resources. Similarly, restrictions on women's access to public space such as the law providing that husbands have the sole authority to choose the place of residence can shape women's employment opportunities.

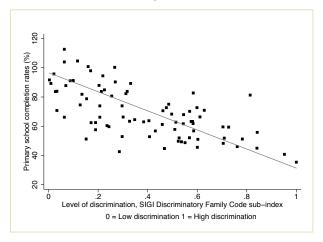
Examining the relationship between the 2012 SIGI, its sub-indices and the share of women in non-agricultural employment shows a strong correlation between the SIGI and the share of women in non-agricultural employment. Countries with higher levels of discrimination have a lower share of women in non-agricultural employment. Taking the analysis further to the sub-index level, the Discriminatory Family Code and Restricted Civil Liberties sub-indices bear the strongest relationship with the share of women in non-agricultural employment, indicating that discrimination in the family and restrictions on women's participation in the public sphere are important factors in shaping women's employment outcomes. The relationship holds even when controlling for GDP per capita, women's education level and the percentage of the population living in urban areas.

DISCRIMINATORY SOCIAL INSTITUTIONS AND EDUCATIONAL ATTAINMENT

Discrimination in the family and the gender gap in education



Discrimination in the family and educational attainment

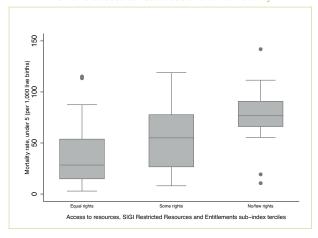


Source: 2012 Gender Institutions and Development database (OECD) and World Development Indicators (World Bank, 2011)

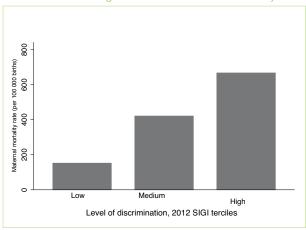
Education is a cornerstone of the MDG framework, recognising that investing in human capital is a gateway to poverty reduction and development. Discriminatory social institutions can negatively influence education attainment in several ways. Firstly, discriminatory practices such as early marriage or sexual harassment can lead to girls leaving their studies early. Secondly, son preference can manifest in parents prioritising the education of boys over girls. Finally, discrimination against women in the family and household limits their ability to make choices to safeguard the health, education and welfare of their children, thereby having a negative inter-generational effect on educational attainment.

Examining the relationship between the 2012 SIGI, its subindices and indicators of educational attainment shows a strong correlation between discriminatory social institutions and educational attainment. With respect to the gender gap in education, countries with higher levels of discrimination are those with a greater gender gap in secondary school enrolments. Looking at primary school completion rates more generally, discrimination in the family appears to be a particularly pertinent dimension of discrimination against women linked to poor primary school completion rates, indicating that where women have greater status and power in the family, children are more likely to complete primary school. As such, the benefits of changing discriminatory social institutions are two-fold: first, in closing the gender gap in education and second, in improving education outcomes overall.

Women's access to resources and child mortality

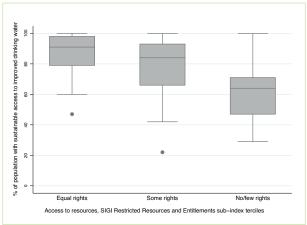


Discrimination against women and maternal mortality



Source: 2012 Gender Institutions and Development database (OECD) and World Development Indicators (World Bank, 2011)

Women's access to resources and access to safe drinking water



Source: 2012 Gender Institutions and Development database (OECD) and World Health Organisation (2006 data)

DISCRIMINATORY SOCIAL INSTITUTIONS AND HEALTH OUTCOMES

As noted above, women's decision-making power and status in the family is important for fostering positive health and welfare outcomes for their children. However, applying the SIGI data also indicates that women's access to assets and productive resources is also a critical factor for improving child health outcomes. Countries where women have greater access to resources such as land, property and credit have lower child mortality rates, even where country income level is taken into account.

Reducing maternal mortality is also an MDG target and is in fact one of the goals which is most off track. Although maternal mortality is caused by a myriad of factors including access to health services, discriminatory social institutions can have a negative impact in preventing women from accessing services and making their own decisions about health care. Applying the SIGI shows that countries with higher levels of discrimination against women are more likely to have a higher maternal mortality rate. This relationship holds when country income level is taken into account.

DISCRIMINATORY SOCIAL INSTITUTIONS AND THE ENVIRONMENT

As the links between gender equality and sustainability gain prominence, policy makers are recognising the need to develop gender-sensitive responses to the challenges posed by climate variance. It is widely accepted that those who are most vulnerable and marginalised are likely to experience the harshest impacts of changing climates and food insecurity - women's greater vulnerability to poverty, combined with women's responsibility for family nutrition, means that discrimination against women needs to be taken into account. Evidence suggests that women tend to invest resources into families and communities, therefore ensuring women's access to resources is important for mitigating the negative effects of climate variance and shocks. One of the indicators of the MDG goal on the environment and sustainability is access to safe drinking water. Controlling for country income level, the SIGI bears a strong negative relationship between women's access to productive resources and access to safe drinking water. While this analysis doesn't attribute discrimination against women as a cause of poor access to safe drinking water, the strong relationship indicates that women's access to resources should be taken into account in the design of interventions to ensure environmental sustainability.

Appendix A

2012 SIGI VARIABLES AND DATA SOURCES

The following guidelines apply to the scoring process for SIGI variables:

- In cases where no or insufficient information exists, variables are not assigned a value;
- ◆ The legal indicators are assessed based on all applicable legal frameworks, including civil law, religious law, customary law and traditional law; and
- Where data is only available for one component of a variable, the score is based on the component where data is available.

DISCRIMINATORY FAMILY CODE

Variable and what it measures	How the variable is coded and data sources
Legal Age of Marriage Measures whether women have the same rights with respect to the legal minimum age of marriage	Assigned a score based on one component: minimum legal age of marriage. 0: The law on the minimum age of marriage does not discriminate against women 0.5: The law on the minimum age of marriage discriminates against some women, for example through customary, traditional and religious law 1: The law on the minimum age of marriage discriminates against all women or there is no law on the minimum age of marriage Data from country specific sources
Early Marriage Measures the prevalence of early and forced marriage	Percentage of women married between 15-19 years of age. Data from UN World Marriage data (2008) and other sources including Demographic Health Survey data and Multiple Indicator Cluster Survey data
Parental Authority Measures whether women have the same right to be a legal guardian of a child during marriage, and whether women have custody rights over a child after divorce	Score based on an average of two components: legal guardianship of a child during marriage and custody rights over a child after divorce. O: Equal rights for women and men O.5: (Some) women have (some) rights, but less than men 1: Women and men have unequal rights Data from Country-specific sources
Inheritance Measures whether widows and daughters have equal rights to their male counterparts as heirs.	Score based on an average of two components: inheritance rights of spouses and inheritance rights of daughters. 0: Women and men have equal rights of inheritance 0.5: (some) women have (some) rights, but less than men 1: Women and men have unequal rights of inheritance Data from country-specific sources



RESTRICTED PHYSICAL INTEGRITY

Variable and what it measures	How the variable is coded and data sources
Violence against Women Measures the existence of women's legal protection from rape, assault and sexual harassment, the prevalence of domestic violence and attitudes towards domestic violence	The Violence Against Women variable is based on the average of three components: a) Laws b) Attitudes towards domestic violence c) Lifetime prevalence of domestic violence
	a) Laws Score based on an equally-weighted average of three components: existence of laws against sexual assault or rape; existence of laws against domestic violence; and existence of laws against sexual harassment. Value based on following scale: O: There is specific legislation in place O.25: There is specific legislation in place, but there are widespread reported problems with implementation O.5: There is general legislation in place, or specific legislation is inadequate (e.g. rape laws do not criminalise marital rape) O.75: Legislation is being planned, drafted or reviewed or existing legislation is highly inadequate 1: No legislation Data from country specific sources
	b) Attitudes towards domestic violence Percentage of women who agree that a husband/partner is justified in beating his wife/partner under certain circumstances. Data from Demographic Health Surveys or Multiple Cluster Indicator Surveys.
	c) Life time prevalence of domestic violence Percentage of women who have experienced physical and/or sexual violence from an intimate partner at some time in their life. Data from UN WOMEN compilation of violence against women prevalence for Progress of the World's Women (2011) and country specific sources.
Female Genital Mutilation (FGM) Measures the prevalence of female genital mutilation	Percentage of women aged 15-49 who have undergone female genital mutilation Data from World Health Organization, Population Reference Bureau, Multiple Cluster Indicator Surveys, Demographic Health Surveys
Reproductive Integrity Measures the extent to which women can exercise reproductive autonomy	Percentage of married women aged 15-49 with unmet need for family planning. Defined by the Demographic Health Surveys and World Health Organization as married women who do not want any more children for the next two years and not using contraception. Data from Demographic Health Survey data, Multiple Indicator Cluster Surveys, World Health Organization data and other reproductive health surveys

SON BIAS

Variable and what it measures	How the variable is coded and data sources
Missing Women Measures gender bias in mortality due to sex selective abortions, female infanticide or insufficient care given to baby girls	Score calculated by Professor Stephan Klasen, based on analysis of sex-ratio data for ages 0-4, 5-9, 10-14, 15-64, 65+. The analysis is based on considering expected age-specific sex-ratios and comparing them to actual ones and is based on methods discussed in Klasen and Wink (2002, 2003). ²⁸ The variable assigns a value of either 0, 0.25, 0.5, 0.75 or 1, based on a scale where 0 indicates that missing women are not a problem, and 1 indicates a severe incidence of missing women. The score is particularly influenced by sex-ratios in young age, although adult sex-ratios are also considered as secondary information. Sex-ratio data from UN Population Division and Central Intelligence Authority (2011)
Fertility Preferences Measures gender bias in fertility preferences using the share of males as the last child	Percentage share of males as the last child in the household, calculated from household surveys. Data from Demographic Health Surveys, Multiple Indicator Cluster Surveys and selected household surveys

RESTRICTED RESOURCES AND ENTITLEMENTS

Variable and what it measures	How the variable is coded and data sources
Access to Land Measures women's access to agricultural land	Score based on women's legal rights and de facto rights to own and/or access agricultural land. Value based on the following scale: 0: Women have the same legal rights as men to own and access land 0.5: Women have equal legal rights with men to own and access land, but discriminatory practices restrict women's access to and ownership of land in practice 1: Women have no/few legal rights to access or own land or access is severely restricted by discriminatory practices Data based on country-specific sources
Access to Credit Measures women's access to bank loans and other forms of credit	Score based on women's legal and <i>de facto</i> access to credit. Value based on the following scale: 0: Women have the same rights to access credit and bank loans as men 0.5: Women only have the right to access some kinds of credit (for example only through microcredit), or they have rights but in practice they face discrimination in accessing credit 1: Women have no/few rights to access credit or access is severely restricted by discriminatory practices Data based on country-specific sources
Access to Property other than Land Measures women's access to other types of property, especially immovable property	Score based on women's legal and <i>de facto</i> access to property other than land. Value based on the following scale: 0: Women have equal legal rights to own and administer property other than land as men 0.5: Women only have rights to own and administer some kinds of property (<i>i.e.</i> goods they received from their parents such as inheritance or downy) or they have equal legal rights but in practice they face socio-cultural discrimination to owning and administering property 1: Women have no/few/unequal legal rights to own or administer property other than land or their access is severely restricted by discriminatory practices <i>Data based on country-specific sources</i>

RESTRICTED CIVIL LIBERTIES

Variable and what it measures	How the variable is coded and data sources
Access to Public Space Measures the restrictions limiting women's freedom of movement and access to public space	Score based on legal restrictions or discriminatory practices affecting women's access to public space, for example the restrictions on women's choice of domicile, restricted ability to visit family and friends, requirements for husband's approval apply for a passport or widespread threats of political violence Value based on the following scale: 0: No legal restrictions and no discriminatory practice is reported 0.5: No legal restrictions, but discriminatory practices widely reported 1: There are legal restrictions or discriminatory practices are widespread All data based on country-specific sources
Political Voice Measures the level of discrimination against women with respect to political participation	Variable based on average of two components: a) Political participation b) Quotas a) Political participation Percentage of women in national parliament (inversed to fit 0-1 scale where 0 represents equality) Data from the Inter-Parliamentary Union (February 2012)
	 b) Quotas Score assigned based on the existence of legal quotas to promote women's political participation at national and/or sub-national levels. 0: There are legal quotas to promote women's political participation at national and sub-national levels 0.5: There are legal quotas to promote women's political participation at national or sub-national levels 1: There are no legal quotas to promote women's political participation Data from The Quota Project (International IDEA and Stockholm University) or UN Women Progress of the World's Women 2011 report

REFERENCES

- ¹ North, D. (1990), "Institutions", The Journal of Economic Perspectives, Vol. 5, No. 1 (Winter, 1991), pp. 97-112.
- ² Chioda, L. with R. Garcia Verdu and A. M. Muñoz (2011), "Work and Family: Latin American and Caribbean Women in Search of a New Balance", World Bank Washington, DC, available at: http://siteresources.worldbank.org/LACEXT/Resources/informe_genero_LACDEF.pdf.
- ³ UN Women (2011), Factsheet: Latin America and the Caribbean, Progress of the World's Women 2011-2012, available at: http://progress.unwomen.org/wp-content/uploads/2011/06/EN-Factsheet-LAC-Progress-of-the-Worlds-Women.pdf
- ⁴ World Bank (2011), "More Women in Latin America get Degrees, Jobs, but Still Struggle to balance Work and Family Life", NY, 25 October 2011, available at: http://go.worldbank.org/J9BT83G7W0.
- ⁵ Economic Commission for Latin America and the Caribbean (2010), "What kind of State? What kind of equality?" available at: www.eclac.org/publicaciones/xml/3/40123/What_kind_State_What_kind_equality.pdf.
- ⁶ Chioda, L. with R. Garcia Verdu and A. M. Muñoz (2011), "Work and Family: Latin American and Caribbean Women in Search of a New Balance", World Bank, Washington, DC, available at: http://siteresources.worldbank.org/LACEXT/Resources/informe_genero_LACDEF.pdf.
- World Economic Forum (2011), The Global Gender Gap Report, available at: www.weforum.org/reports/global-gender-gap-report-2011.
- ⁸ Economist Intelligence Unit (2012), Women's Economic opportunity: A Global Index and Ranking.
- ⁹ UNDP (2010), Regional Centre for Asia Pacific, Colombo Office, "Power, Voice and Rights: A Turning Point for Gender Equality in Asia and the Pacific", Macmillan Publishers India Ltd.
- ¹⁰ ESCAP (2009), High-level Intergovernmental Meeting to Review Regional Implementation of the Beijing Platform for Action and Its Regional and Global Outcomes, Highlights of Progress and Challenges in Implementing the Beijing Platform for Action: Good practices, obstacles and new challenges, available at: http://test.actionbias.com/sites/test/files/BPA09_2E_0.pdf.
- "World Bank website, 19 March 2012, "East Asia Pacific Has Made Progress on Gender Equality, But Challenges Remain", available at: http://www.world-bank.org/en/news/2012/03/19/east-asia-pacific-made-progress-gender-equality-challenges-remain.
- ¹² UN Women (2011), Progress of the World's Women: In Pursuit of Justice, Statistical Annex.
- ¹³ World Bank (2012), Opportunities for Men and Women: Emerging Europe and Central Asia, available at: http://www-wds.worldbank.org/external/default/WDSContentServer/WDSP/IB/2011/12/07/000333038_20111207001629/Rendered/PDF/659310WP00PUBL065737B0Gender0Report.pdf.
- ¹⁴ United Nations Economic Commission for Europe (2011), The UNECE Report on Achieving the Millennium Development Goals in Europe and Central Asia, available at: http://www.unece.org/fileadmin/DAM/publications/oes/UNECE MDG Report 2011.5Dec.pdf.
- ¹⁵ World Bank (2012), "Opportunities for Men and Women: Emerging Europe and Central Asia", available at: http://www-wds.worldbank.org/external/default/WDSContentServer/WDSP/IB/2011/12/07/000333038_20111207001629/Rendered/PDF/659310WP00PUBL065737B0Gender0Report.pdf.
- ¹⁶ United Nations Economic Commission for Europe (2011), "The UNECE Report on Achieving the Millennium Development Goals in Europe and Central Asia", available at: http://www.unece.org/fileadmin/DAM/publications/oes/UNECE_MDG_Report_2011.5Dec.pdf.
- ¹⁷ United Nations Economic Commission for Europe (2009), Regional Review of Progress, available at: http://www.unece.org/fileadmin/DAM/Gender/documents/Beijing+15/Item3_Regional%20synthesis-English.pdf.
- ¹⁸ UN Women (2011), "Progress of the World's Women: In Pursuit of Justice, Statistical Annex".
- ¹⁹ United Nations Economic Commission for Europe (2009), "Regional Review of Progress", available at: http://www.unece.org/fileadmin/DAM/Gender/documents/Beijing+15/Item3_Regional%20synthesis-English.pdf.
- 20 UNESCO (2011), "The UNESCO World Atlas of Gender Equality in Education", available at: http://unesdoc.unesco.org/images/0021/002155/215522E.pdf.
- ²¹ International Labour Organisation (2009), "Global Employment Trends for Women 2009", available at: http://www.ilo.org/wcmsp5/groups/public/@dgreports/@dcomm/documents/publication/wcms_103456.pdf.
- 22 UNESCO (2011), "The UNESCO World Atlas of Gender Equality in Education", available at: http://unesdoc.unesco.org/images/0021/002155/215522E.pdf.
- ²³ International Labour Organisation (2010), "Women in Labour Markets: Measuring Progress and Identifying Challenges", available at: http://www.ilo.org/empelm/pubs/WCMS_123835/lang--en/index.htm.
- ²⁴ UNESCO (2011), "The UNESCO World Atlas of Gender Equality in Education", available at: http://unesdoc.unesco.org/images/0021/002155/215522E.pdf.
- ²⁵ International Labour Organisation (2009), "Global Employment Trends for Women 2009", available at: http://www.ilo.org/wcmsp5/groups/public/@dgreports/@dcomm/documents/publication/wcms_103456.pdf.
- ²⁶ United Nations Economic Commission for Africa (2010), "A Fifteen-Year Review of the Implementation of the Beijing Platform for Action in Africa (BPfA) +15", available at: http://new.uneca.org/Portals/ngm/CrossArticle/1/Documents/15YearReviewofBPfA.pdf.
- ²⁷ UN Statistics Division (2010), "The World's Women 2010: Trends and Statistics", available at: http://unstats.un.org/unsd/demographic/products/Worldswomen/WW2010pub.htm.
- ²⁸ Klasen, S. and C. Wink (2002), "A Turning Point in Gender Bias in Mortality? An Update on the Number of Missing Women", *Population and Development* Review 28; Klasen, S. and C. Wink (2003), "Missing Women: Revisiting the Debate", *Feminist Economics* 9, 263-299.

FURTHER READING

OECD Development Centre (2012)

The 2012 Social Institutions and Gender Index: A methodological and technical background paper.

Available at genderindex.org, OECD, Paris.

OECD Development Centre (2012)

At issue: Do discriminatory social institutions matter for food security? Available at http://www.oecd.org/dataoecd/41/22/49756756.pdf, OECD, Paris.

OECD Development Centre (2010)

At issue: Gender Inequality and the MDGs: What are the Missing Dimensions? Available at http://www.oecd.org/dataoecd/11/56/45987065.pdf, OECD, Paris.

OECD Development Centre (2010)

Atlas of Gender and Development: How Social Norms Affect Gender Equality in non-OECD Countries, OECD, Paris.

Branisa, B., Klasen, S. and Ziegler, M. (2009)

The Construction of the Social Institutions and Gender Index (SIGI).

Background Paper, OECD, Paris.

WEBSITES

www.genderindex.org

www.wikigender.org

www.oecd.org/gender

www.oecd.org/dev/gender

www.oecd.org/dac/gender